

THE INFORMATION CONTAINED IN THIS DRAWING IS NOT INTENDED FOR USE IN THE CONSTRUCTION OR MANUFACTURE OF PARTS. THE INFORMATION IS PROVIDED WITHOUT WARRANY FOR EDUCATIONAL REFERENCE ONLY.

# DIMENSIONS ARE IN INCHES TOLERANCES: FRACTIONAL ± 1/32 ANGULAR ± 1° TWO PLACE DECIMAL ± .03 THREE PLACE DECIMAL ± .010

MATERIAL

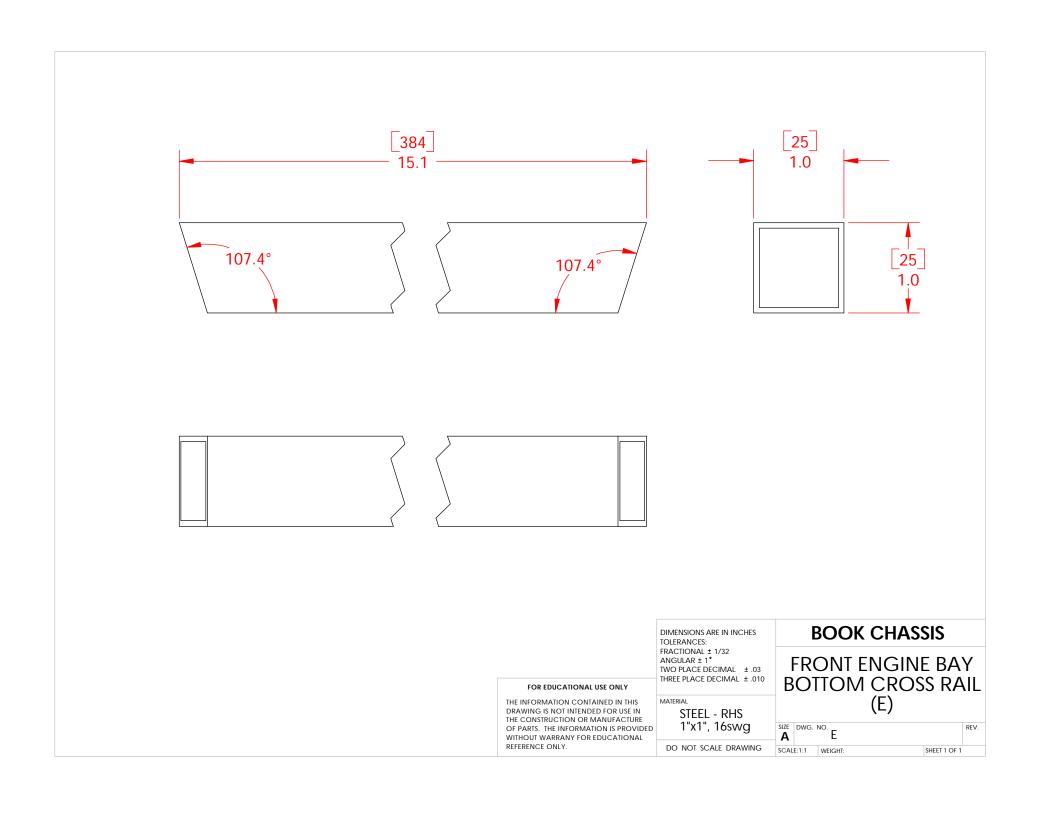
STEEL - RHS 1"x1", 16swg

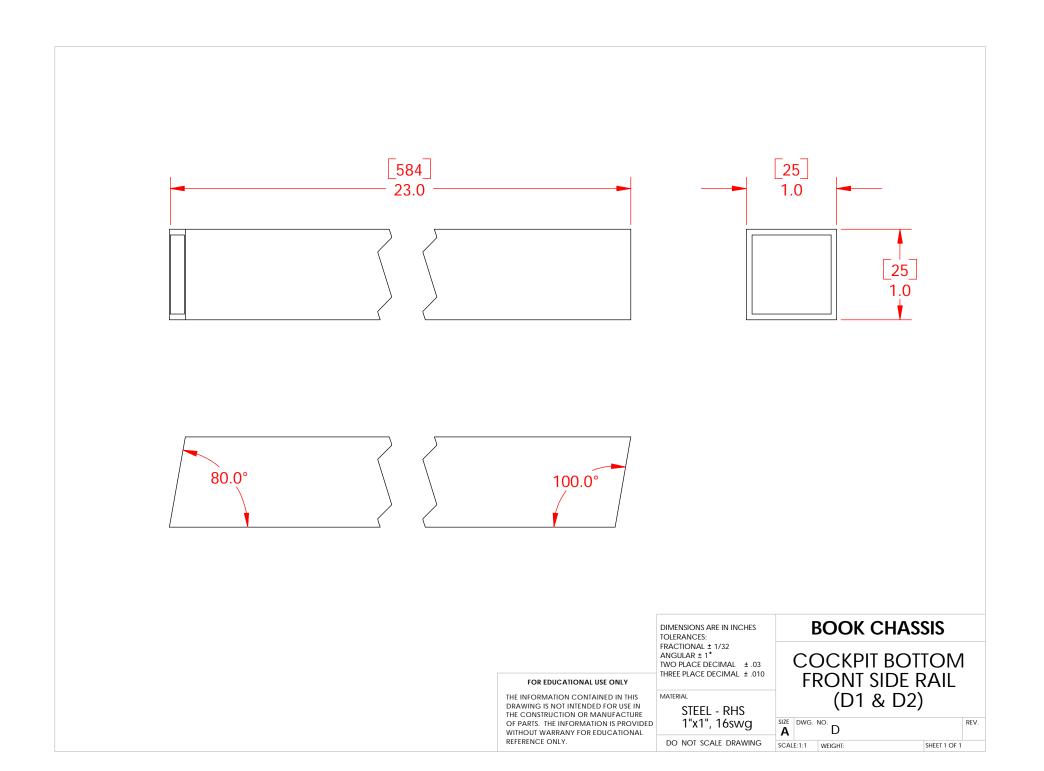
DO NOT SCALE DRAWING

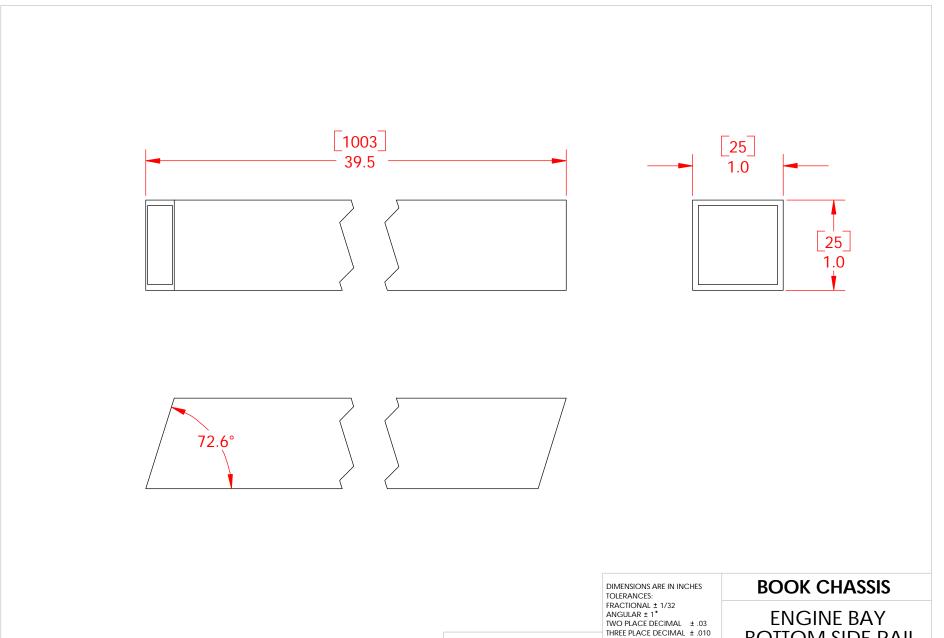
# **BOOK CHASSIS**

FRONT BULKHEAD BOTTOM CROSS RAIL (C)

A	DWG.	NO.		REV.	
SCAL	E:1:1	WEIGHT:	SHEET 1 OF 1		







THE INFORMATION CONTAINED IN THIS DRAWING IS NOT INTENDED FOR USE IN THE CONSTRUCTION OR MANUFACTURE OF PARTS. THE INFORMATION IS PROVIDED WITHOUT WARRANY FOR EDUCATIONAL REFERENCE ONLY.

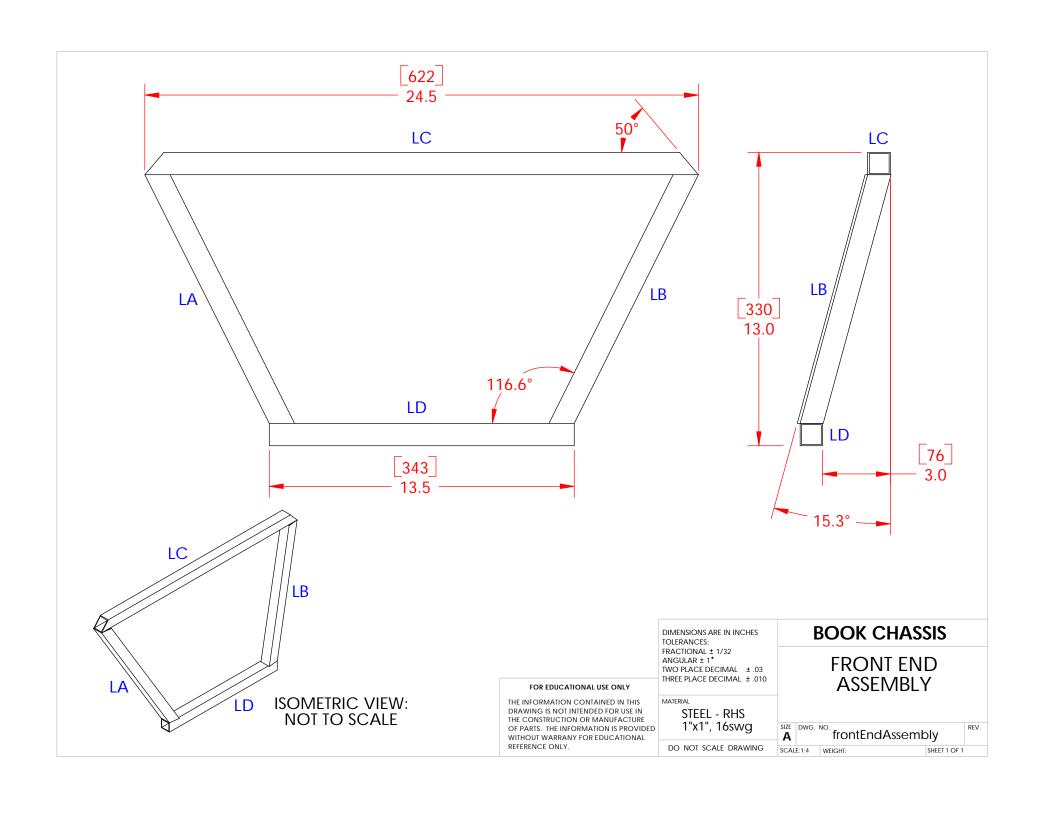
MATERIAL

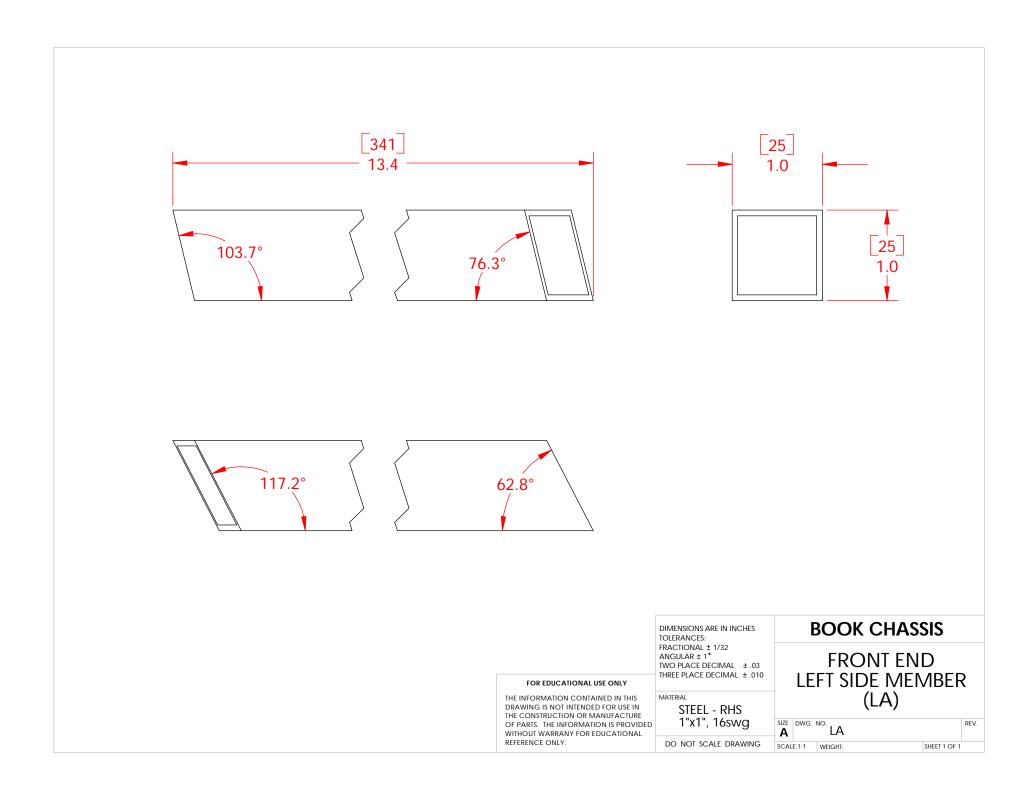
STEEL - RHS 1"x1", 16swg

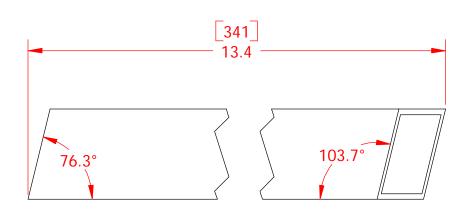
DO NOT SCALE DRAWING

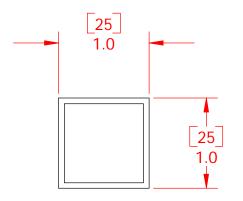
ENGINE BAY BOTTOM SIDE RAIL (F1 & F2)

SIZE	DWG.	NO. F		REV.
SCAL	E:1:1	WEIGHT:	SHEET 1 OF 1	

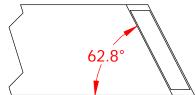












THE INFORMATION CONTAINED IN THIS DRAWING IS NOT INTENDED FOR USE IN THE CONSTRUCTION OR MANUFACTURE OF PARTS. THE INFORMATION IS PROVIDED WITHOUT WARRANY FOR EDUCATIONAL REFERENCE ONLY.

DIMENSIONS ARE IN INCHES
TOLERANCES:
FRACTIONAL ± 1/32
ANGULAR ± 1°
TWO PLACE DECIMAL ± .03
THREE PLACE DECIMAL ± .010

MATERIAL

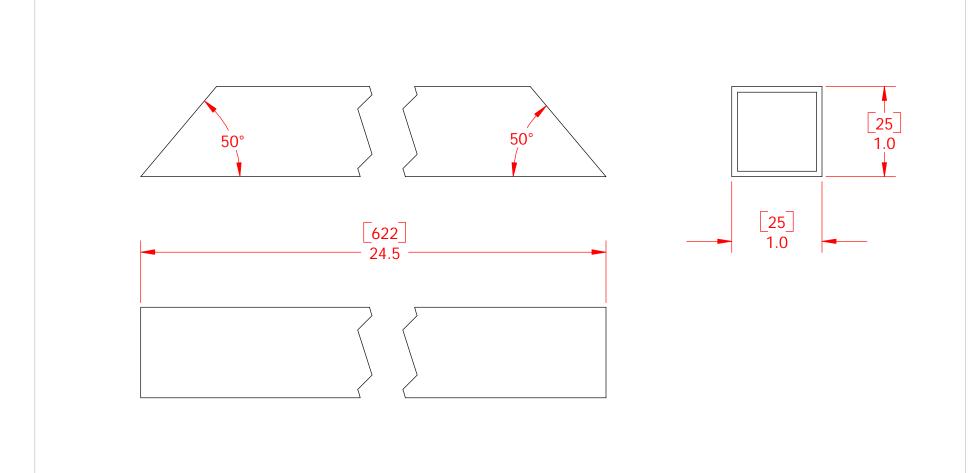
STEEL - RHS 1"x1", 16swg

DO NOT SCALE DRAWING

# **BOOK CHASSIS**

FRONT END RIGHT SIDE MEMBER (LB)

A	DWG. I	LB		REV.
SCAL	E:1:1	WEIGHT:	SHEET 1 OF 1	



THE INFORMATION CONTAINED IN THIS DRAWING IS NOT INTENDED FOR USE IN THE CONSTRUCTION OR MANUFACTURE OF PARTS. THE INFORMATION IS PROVIDED WITHOUT WARRANY FOR EDUCATIONAL REFERENCE ONLY.

# DIMENSIONS ARE IN INCHES TOLERANCES: FRACTIONAL ± 1/32 ANGULAR ± 1° TWO PLACE DECIMAL ± .03 THREE PLACE DECIMAL ± .010

MATERIAL

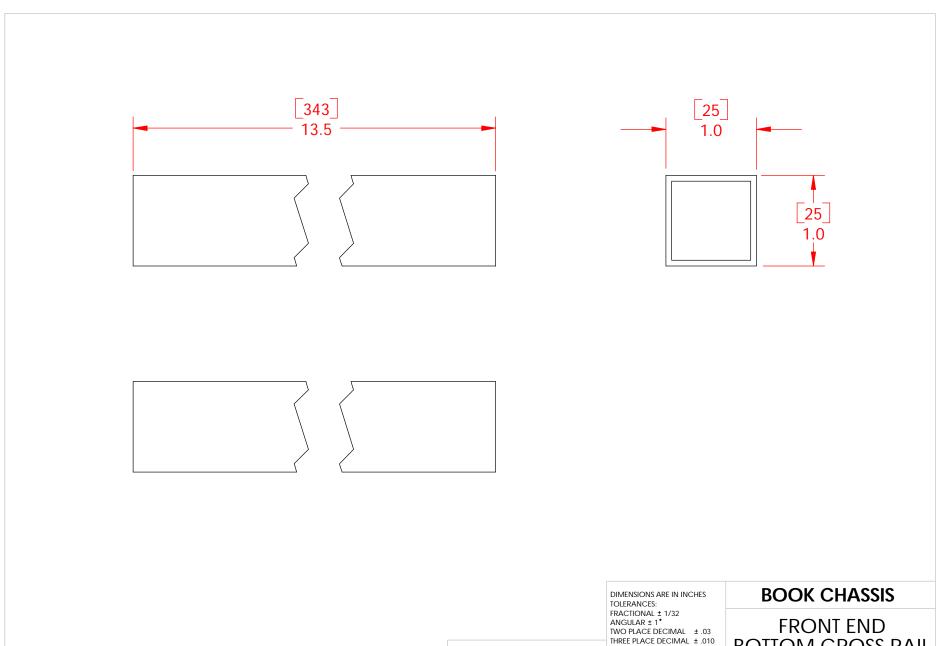
STEEL - RHS 1"x1", 16swg

DO NOT SCALE DRAWING

# **BOOK CHASSIS**

FRONT END TOP CROSS RAIL (LC)

SIZE	DWG.	LC LC		REV.
SCALE:1:1		WFIGHT:	SHEET 1 OF 1	



THE INFORMATION CONTAINED IN THIS DRAWING IS NOT INTENDED FOR USE IN THE CONSTRUCTION OR MANUFACTURE OF PARTS. THE INFORMATION IS PROVIDED WITHOUT WARRANY FOR EDUCATIONAL REFERENCE ONLY.

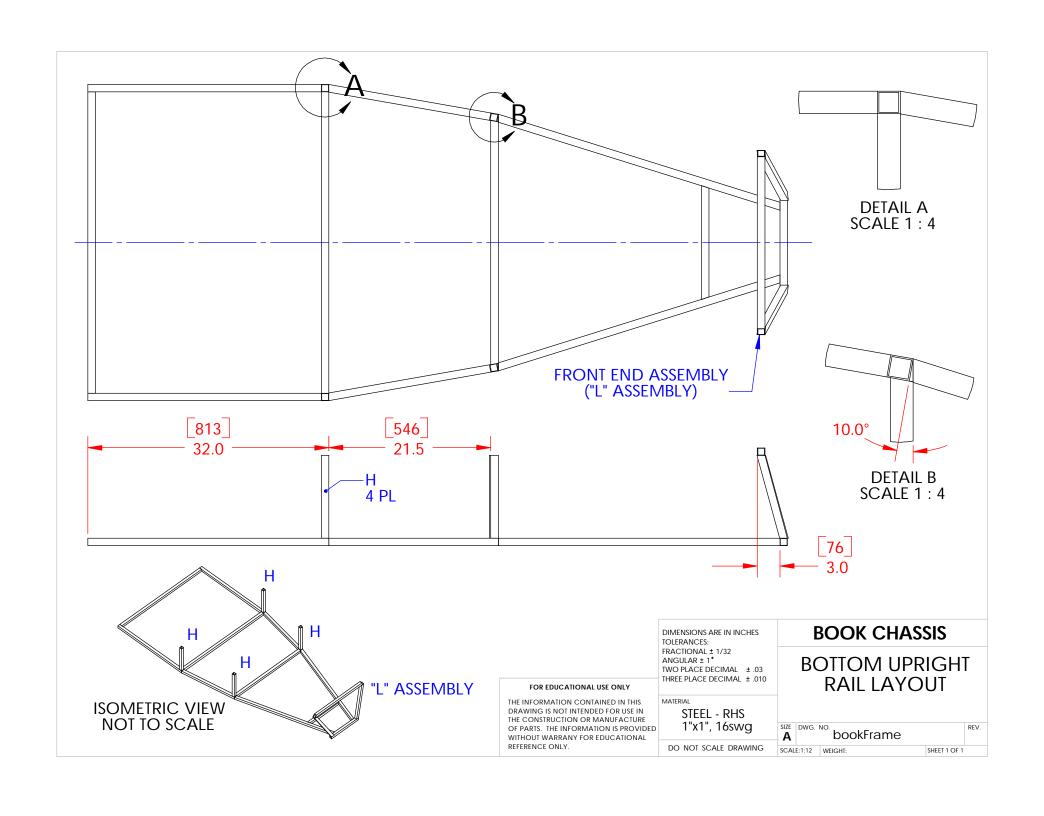
MATERIAL

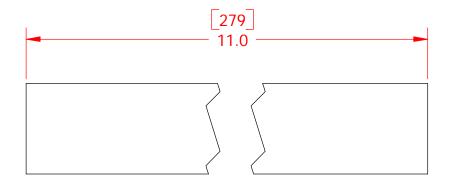
STEEL - RHS 1"x1", 16swg

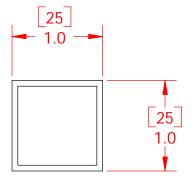
DO NOT SCALE DRAWING

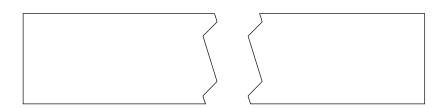
FRONT END BOTTOM CROSS RAIL (LD)

SIZE <b>A</b>	DWG.	LD		REV.
SCAL	E:1:1	WEIGHT:	SHEET 1 OF 1	









THE INFORMATION CONTAINED IN THIS DRAWING IS NOT INTENDED FOR USE IN THE CONSTRUCTION OR MANUFACTURE OF PARTS. THE INFORMATION IS PROVIDED WITHOUT WARRANY FOR EDUCATIONAL REFERENCE ONLY.

DIMENSIONS ARE IN INCHES
TOLERANCES:
FRACTIONAL ± 1/32
ANGULAR ± 1°
TWO PLACE DECIMAL ± .03
THREE PLACE DECIMAL ± .010

#### MATERIAL

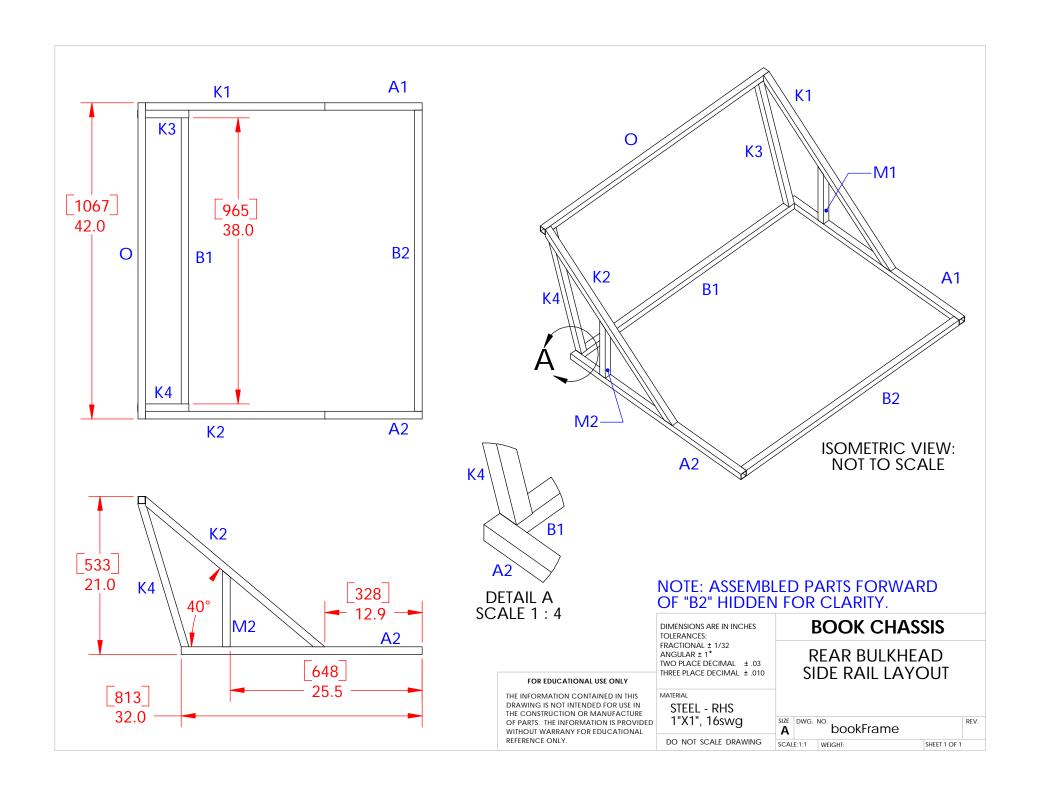
STEEL - RHS 1"x1", 16swg

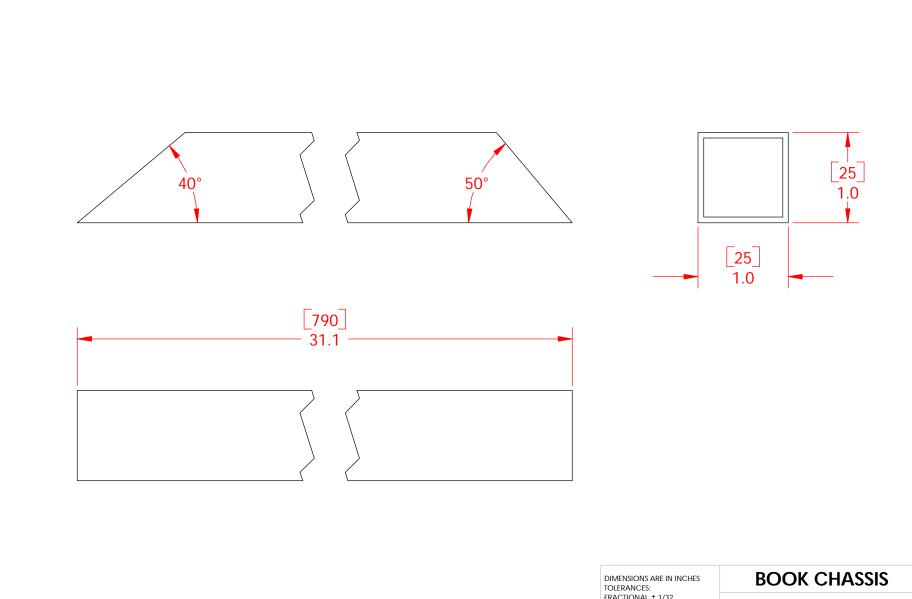
DO NOT SCALE DRAWING

# **BOOK CHASSIS**

CENTER UPRIGHT (H)

SIZE	DWG.	NO. H		REV.
SCALE:1:1		WEIGHT:	SHEET 1 OF 1	





THE INFORMATION CONTAINED IN THIS DRAWING IS NOT INTENDED FOR USE IN THE CONSTRUCTION OR MANUFACTURE OF PARTS. THE INFORMATION IS PROVIDED WITHOUT WARRANY FOR EDUCATIONAL REFERENCE ONLY.

# DIMENSIONS ARE IN INCHES TOLERANCES: FRACTIONAL ± 1/32 ANGULAR ± 1° TWO PLACE DECIMAL ± .03 THREE PLACE DECIMAL ± .010

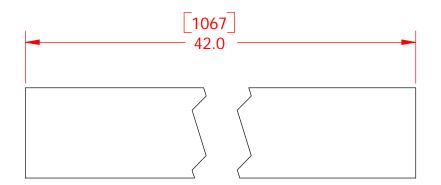
MATERIAL

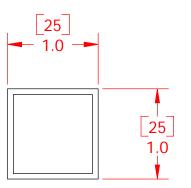
STEEL - RHS 1"x1", 16swg

DO NOT SCALE DRAWING

REAR BULKHEAD SIDE MEMBER (K1 & K2)

A	DWG.	NO. K1_2		REV.
SCAL	E:1:1	WEIGHT:	SHEET 1 (	OF 1





THE INFORMATION CONTAINED IN THIS DRAWING IS NOT INTENDED FOR USE IN THE CONSTRUCTION OR MANUFACTURE OF PARTS. THE INFORMATION IS PROVIDED WITHOUT WARRANY FOR EDUCATIONAL REFERENCE ONLY.

DIMENSIONS ARE IN INCHES
TOLERANCES:
FRACTIONAL ± 1/32
ANGULAR ± 1°
TWO PLACE DECIMAL ± .03
THREE PLACE DECIMAL ± .010

MATERIAL

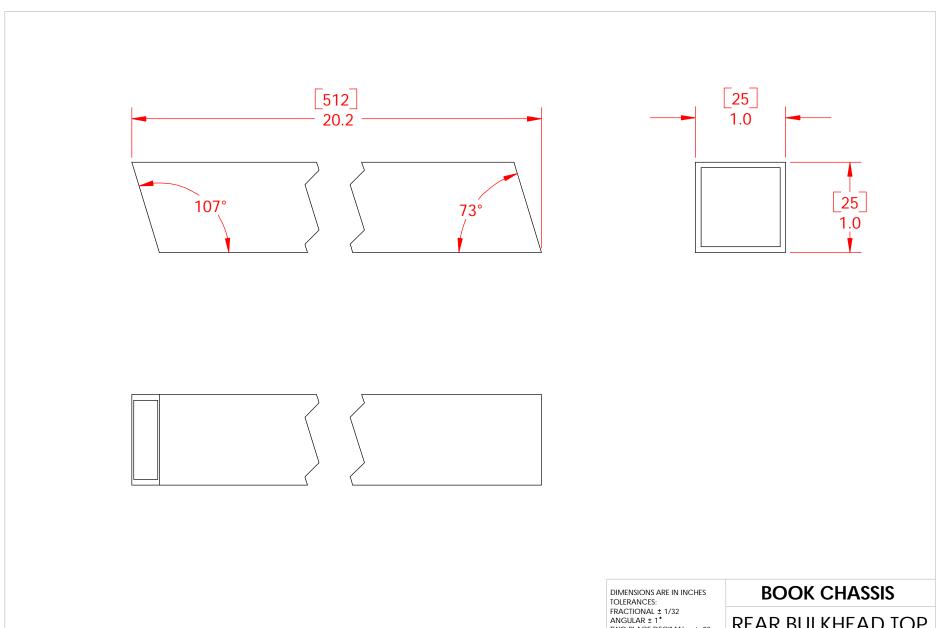
STEEL - RHS 1"x1", 16swg

DO NOT SCALE DRAWING

# **BOOK CHASSIS**

REAR BULKHEAD TOP CROSS RAIL (O)

A	DWG. I	О .		REV.
SCAL	E:1:1	WEIGHT:	SHEET 1 OF 1	



THE INFORMATION CONTAINED IN THIS DRAWING IS NOT INTENDED FOR USE IN THE CONSTRUCTION OR MANUFACTURE OF PARTS. THE INFORMATION IS PROVIDED WITHOUT WARRANY FOR EDUCATIONAL REFERENCE ONLY.

# TWO PLACE DECIMAL ± .03 THREE PLACE DECIMAL ± .010

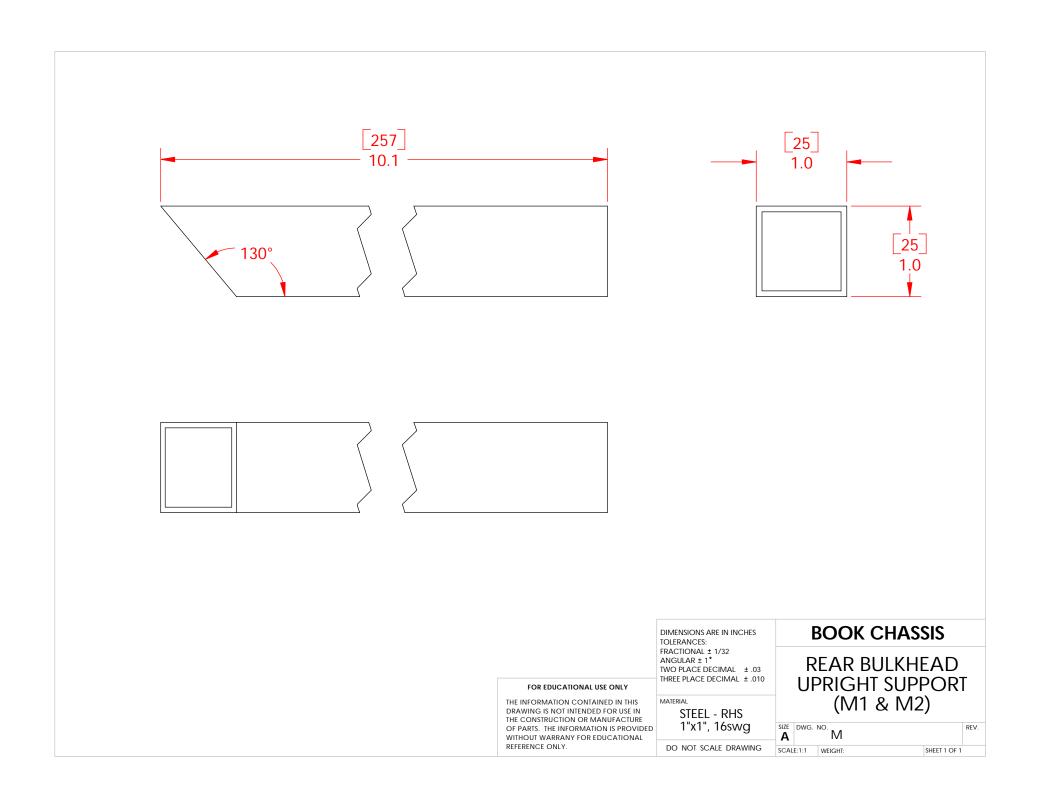
MATERIAL

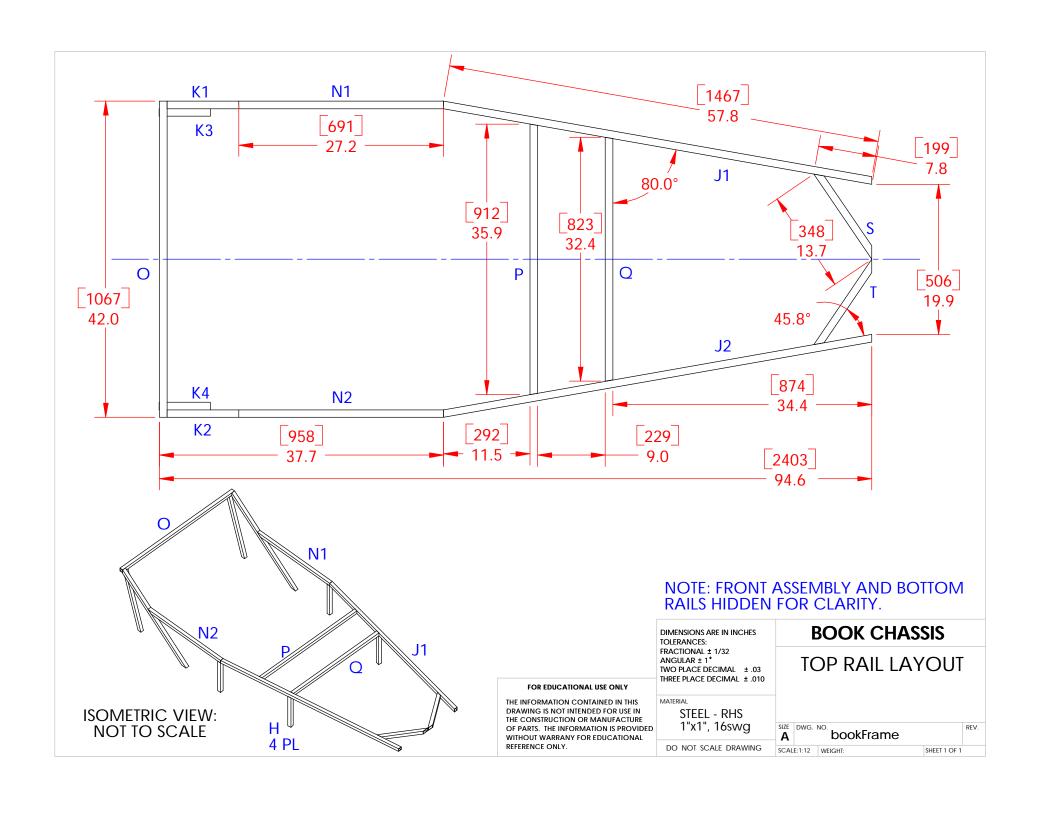
STEEL - RHS 1"x1", 16swg

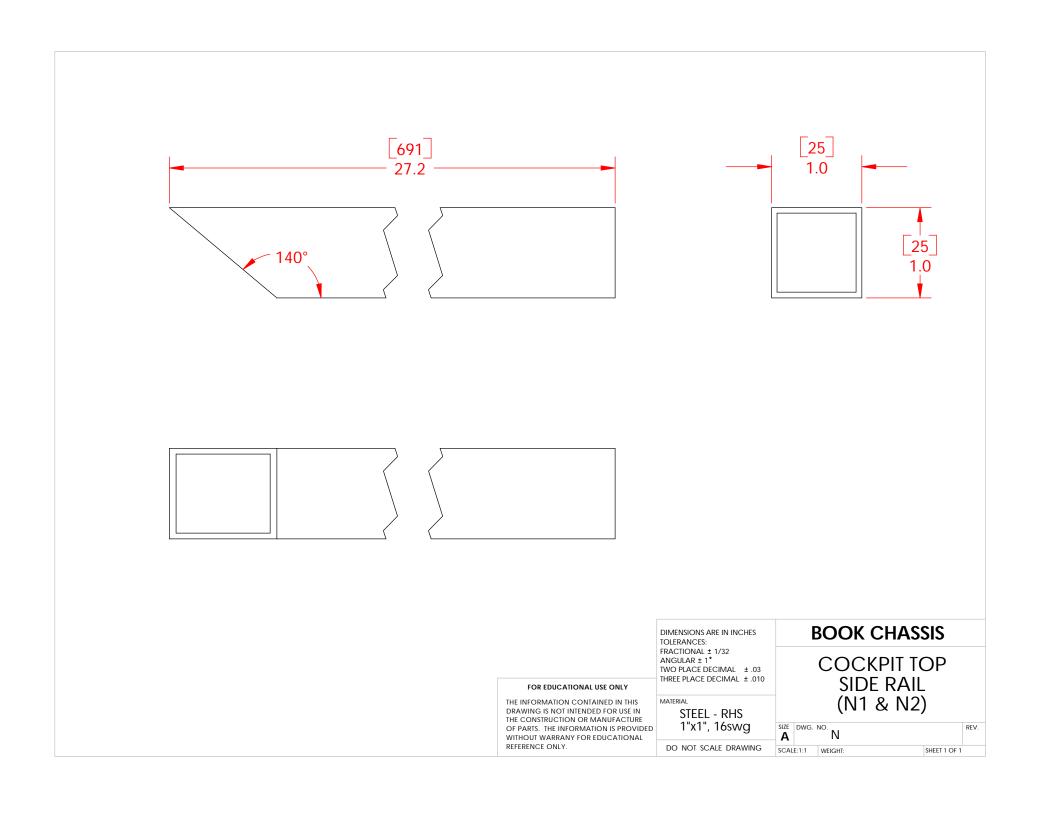
DO NOT SCALE DRAWING

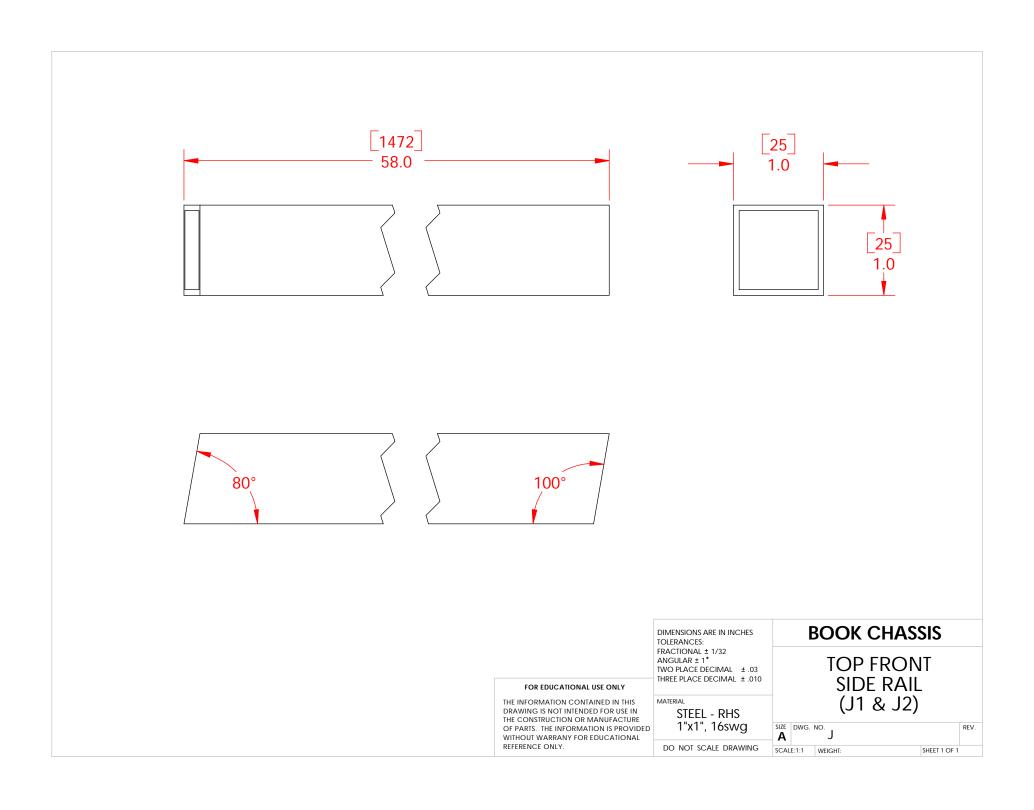
**REAR BULKHEAD TOP** CROSS RAIL SUPPORT (K3 & K4)

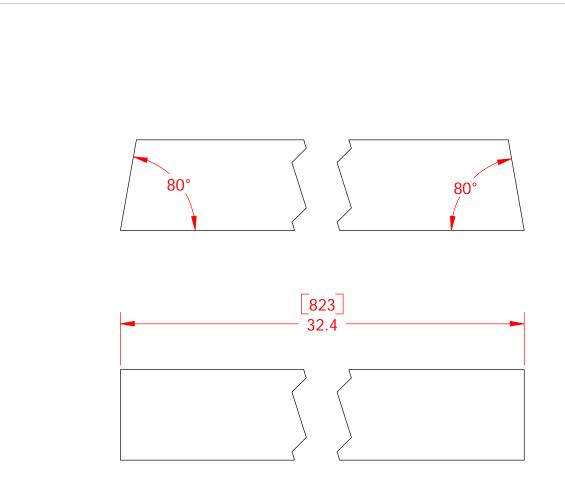
A	DWG.	NO. K3_4		REV.	
SCAL	E:1:1	WEIGHT:	SHEET 1 OF 1		

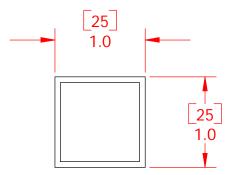












THE INFORMATION CONTAINED IN THIS DRAWING IS NOT INTENDED FOR USE IN THE CONSTRUCTION OR MANUFACTURE OF PARTS. THE INFORMATION IS PROVIDED WITHOUT WARRANY FOR EDUCATIONAL REFERENCE ONLY.

DIMENSIONS ARE IN INCHES
TOLERANCES:
FRACTIONAL ± 1/32
ANGULAR ± 1°
TWO PLACE DECIMAL ± .03
THREE PLACE DECIMAL ± .010

#### MATERIAL

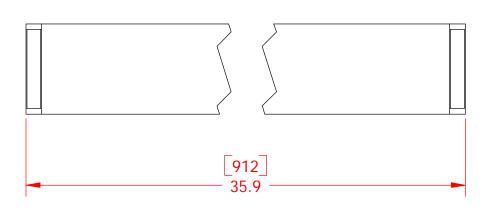
STEEL - RHS 1"x1", 16swg

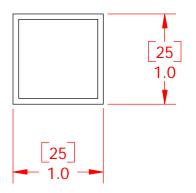
DO NOT SCALE DRAWING

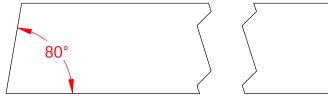
## **BOOK CHASSIS**

FRONT BULKHEAD TOP CROSS RAIL (Q)

A	DWG. I	Q O		REV.
SCAL	E:1:1	WEIGHT:	SHEET 1 OF 1	









THE INFORMATION CONTAINED IN THIS DRAWING IS NOT INTENDED FOR USE IN THE CONSTRUCTION OR MANUFACTURE OF PARTS. THE INFORMATION IS PROVIDED WITHOUT WARRANY FOR EDUCATIONAL REFERENCE ONLY.

DIMENSIONS ARE IN INCHES
TOLERANCES:
FRACTIONAL ± 1/32
ANGULAR ± 1\*
TWO PLACE DECIMAL ± .03
THREE PLACE DECIMAL ± .010

MATERIAL

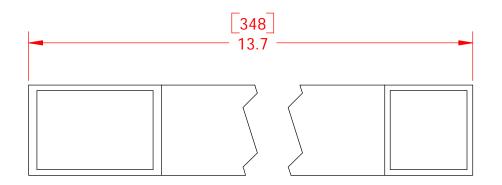
STEEL - RHS 1"x1", 16swg

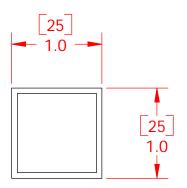
DO NOT SCALE DRAWING

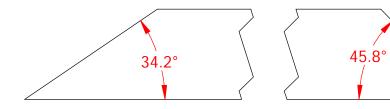
# **BOOK CHASSIS**

SCUTTLE SUPPORT CROSS RAIL (P)

SIZE	DWG.	NO. P		REV.
SCAL	E:1:1	WEIGHT:	SHEET 1 OF 1	







THE INFORMATION CONTAINED IN THIS DRAWING IS NOT INTENDED FOR USE IN THE CONSTRUCTION OR MANUFACTURE OF PARTS. THE INFORMATION IS PROVIDED WITHOUT WARRANY FOR EDUCATIONAL REFERENCE ONLY.

DIMENSIONS ARE IN INCHES
TOLERANCES:
FRACTIONAL ± 1/32
ANGULAR ± 1°
TWO PLACE DECIMAL ± .03
THREE PLACE DECIMAL ± .010

MATERIAL

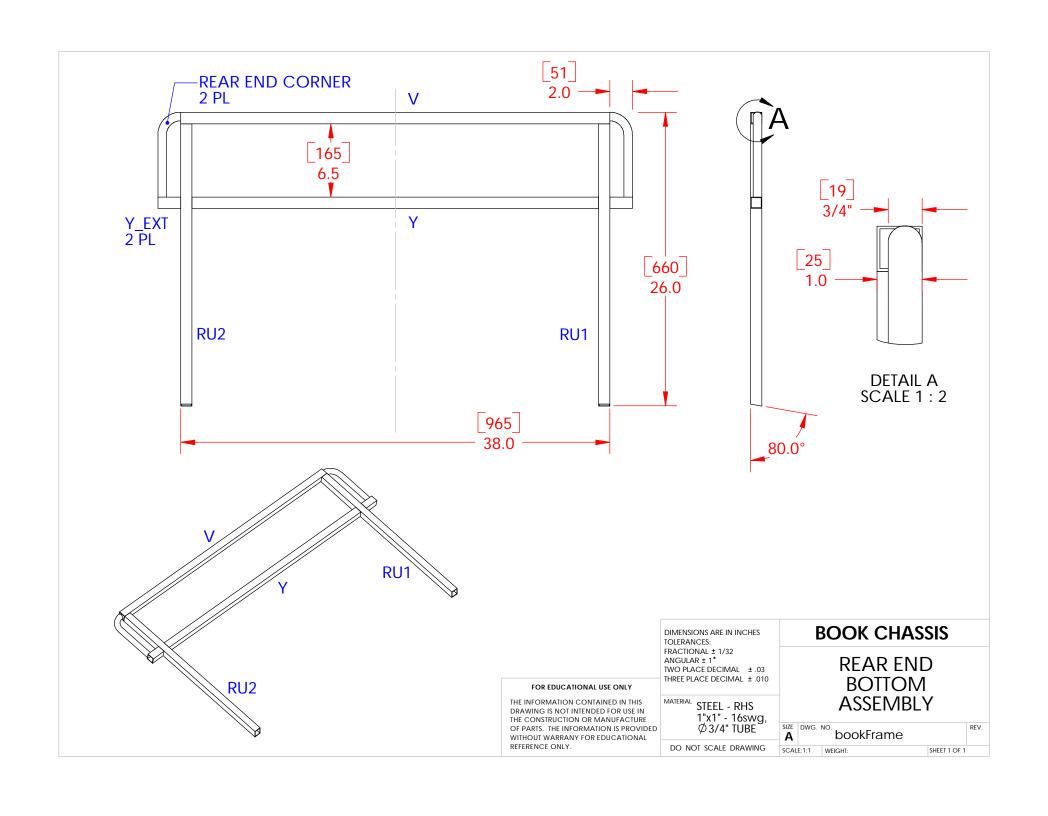
STEEL - RHS 1"x1", 16swg

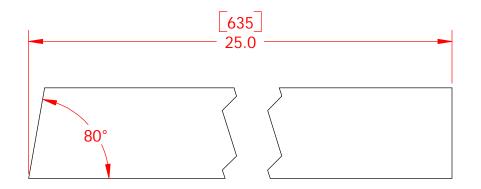
DO NOT SCALE DRAWING

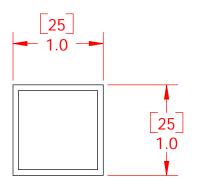
# **BOOK CHASSIS**

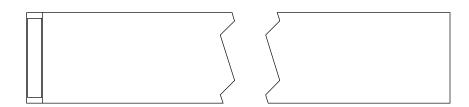
FRONT DIAGONAL STRENGTH MEMBER (S & T)

A	DWG.	S_T		REV.	
SCAL	E:1:1	WEIGHT:	SHEET 1 OF 1		









THE INFORMATION CONTAINED IN THIS DRAWING IS NOT INTENDED FOR USE IN THE CONSTRUCTION OR MANUFACTURE OF PARTS. THE INFORMATION IS PROVIDED WITHOUT WARRANY FOR EDUCATIONAL REFERENCE ONLY.

DIMENSIONS ARE IN INCHES
TOLERANCES:
FRACTIONAL ± 1/32
ANGULAR ± 1°
TWO PLACE DECIMAL ± .03
THREE PLACE DECIMAL ± .010

MATERIAL

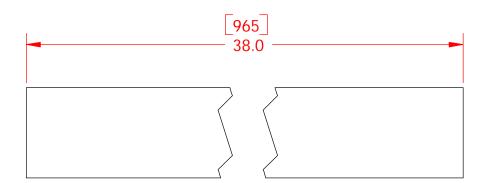
STEEL - RHS 1"x1", 16swg

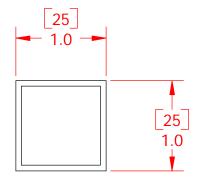
DO NOT SCALE DRAWING

## **BOOK CHASSIS**

# REAR END BOTTOM SIDE RAIL (RU1 & RU2)

SIZE <b>A</b>	DWG. I	NO. RU		REV.
SCALE:1:1		WEIGHT:	SHEET 1 OF 1	





THE INFORMATION CONTAINED IN THIS DRAWING IS NOT INTENDED FOR USE IN THE CONSTRUCTION OR MANUFACTURE OF PARTS. THE INFORMATION IS PROVIDED WITHOUT WARRANY FOR EDUCATIONAL REFERENCE ONLY.

DIMENSIONS ARE IN INCHES TOLERANCES: FRACTIONAL ± 1/32 ANGULAR ± 1° TWO PLACE DECIMAL ± .03 THREE PLACE DECIMAL ± .010

#### MATERIAL

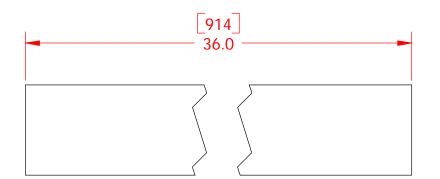
STEEL - RHS 1"x1", 16swg

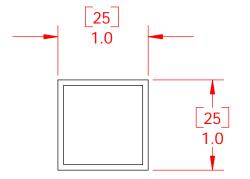
DO NOT SCALE DRAWING

## **BOOK CHASSIS**

# REAR END BOTTOM OUTER CROSS RAIL (V)

SIZE <b>A</b>	DWG.	vo. V		REV.
SCALE:1:1		WEIGHT:	SHEET 1 OF 1	





THE INFORMATION CONTAINED IN THIS DRAWING IS NOT INTENDED FOR USE IN THE CONSTRUCTION OR MANUFACTURE OF PARTS. THE INFORMATION IS PROVIDED WITHOUT WARRANY FOR EDUCATIONAL REFERENCE ONLY.

DIMENSIONS ARE IN INCHES
TOLERANCES:
FRACTIONAL ± 1/32
ANGULAR ± 1°
TWO PLACE DECIMAL ± .03
THREE PLACE DECIMAL ± .010

MATERIAL

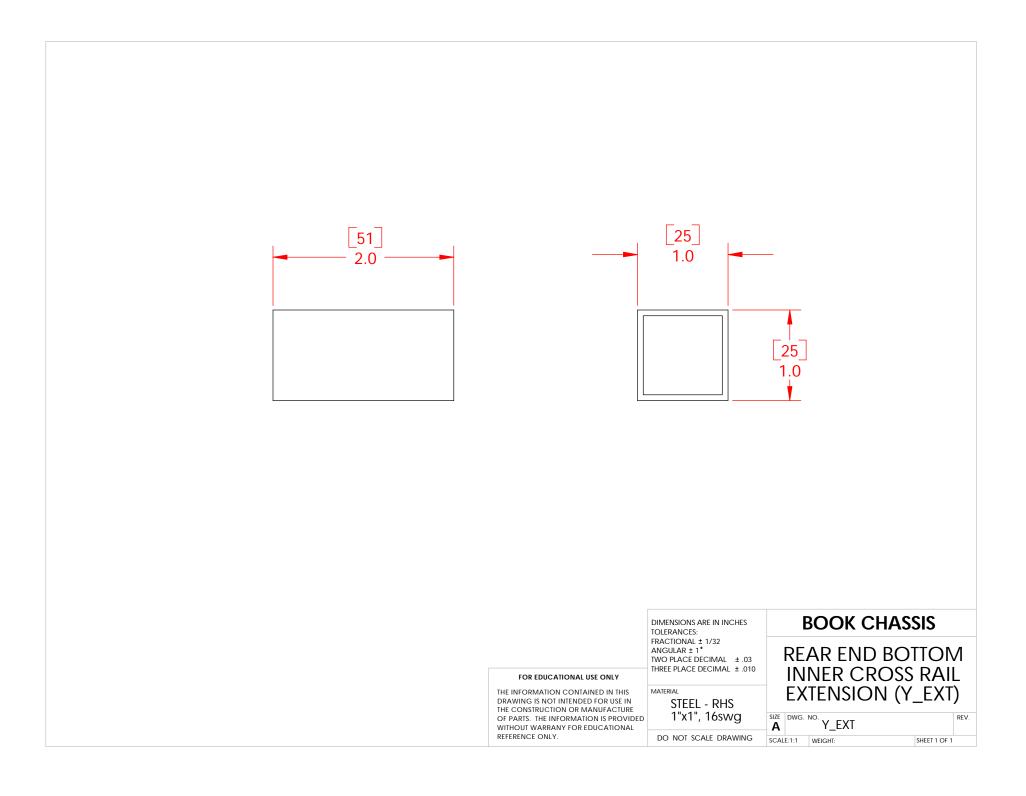
STEEL - RHS 1"x1", 16swg

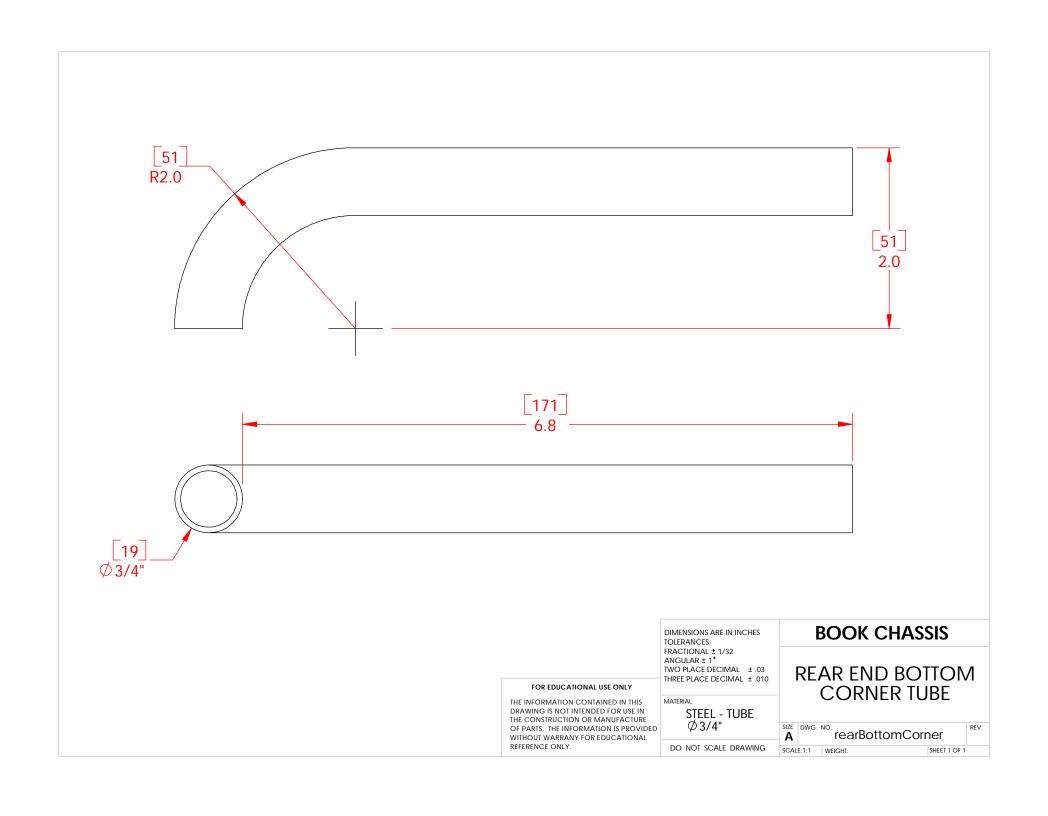
DO NOT SCALE DRAWING

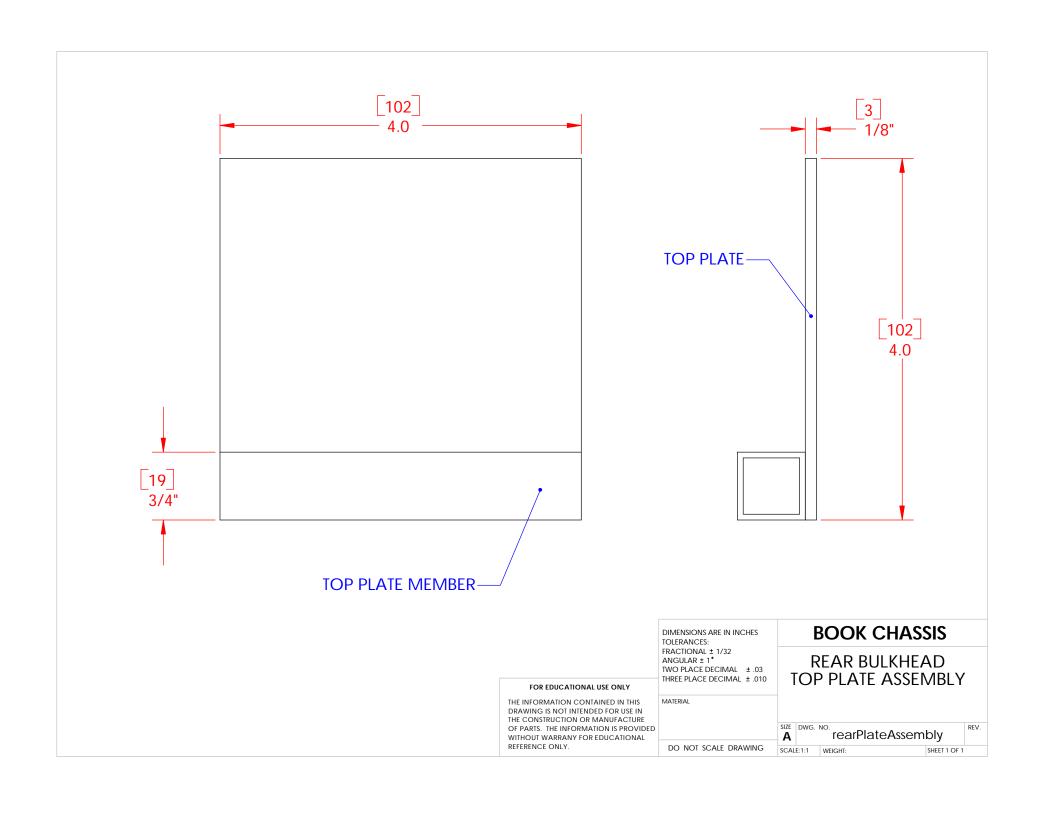
## **BOOK CHASSIS**

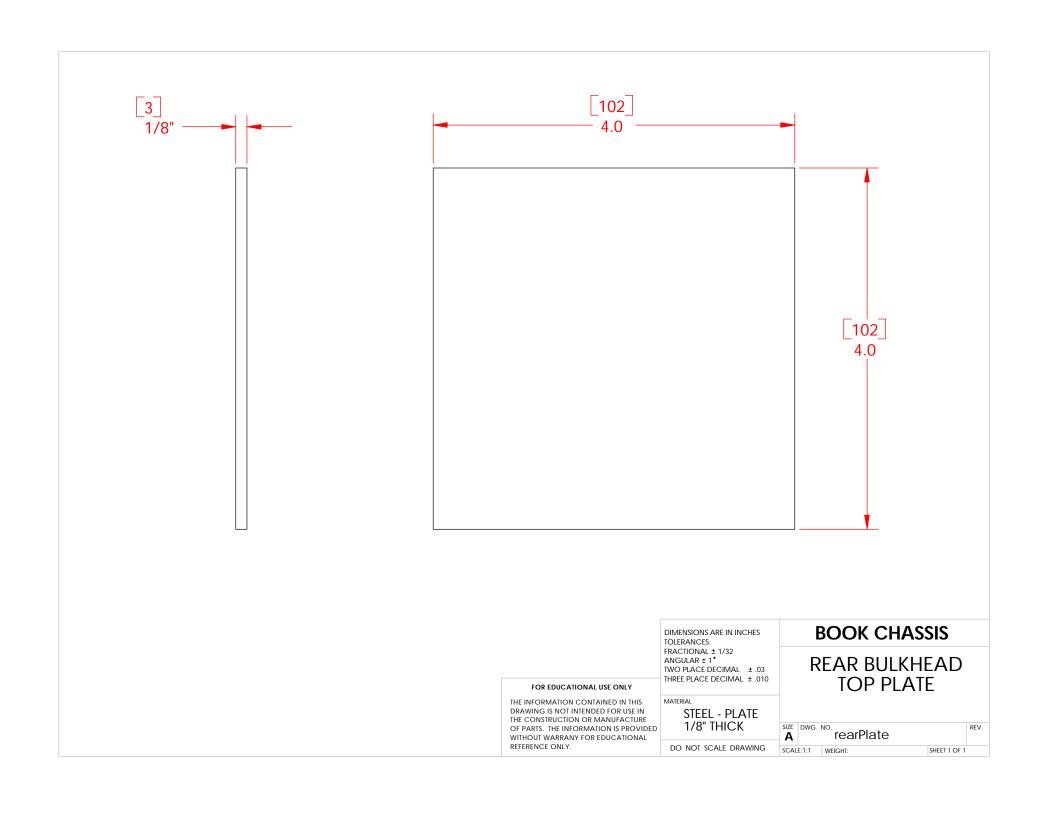
REAR END BOTTOM INNER CROSS RAIL (Y)


A	DWG.	Y Y		REV.	
SCAL	E:1:1	WEIGHT:	SHEET 1 OF 1		

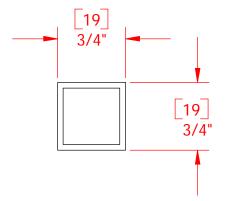












THE INFORMATION CONTAINED IN THIS DRAWING IS NOT INTENDED FOR USE IN THE CONSTRUCTION OR MANUFACTURE OF PARTS. THE INFORMATION IS PROVIDED WITHOUT WARRANY FOR EDUCATIONAL REFERENCE ONLY.

DIMENSIONS ARE IN INCHES
TOLERANCES:
FRACTIONAL ± 1/32
ANGULAR ± 1°
TWO PLACE DECIMAL ± .03
THREE PLACE DECIMAL ± .010

#### MATERIAL

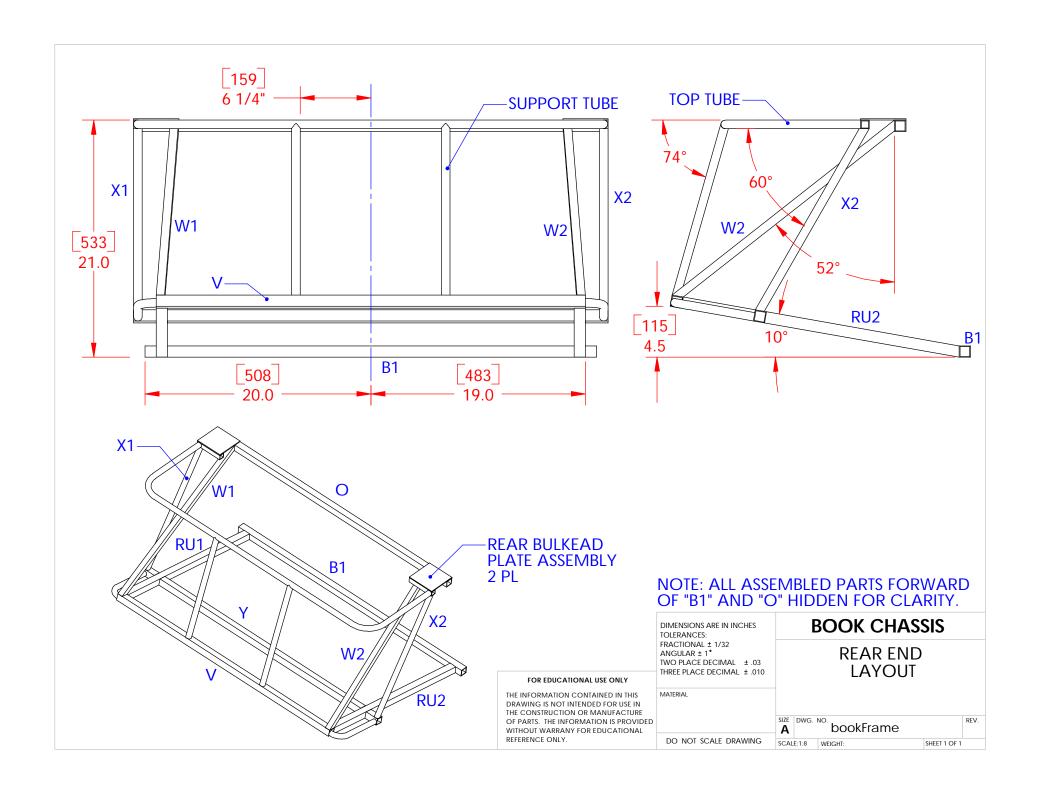
STEEL - RHS 3/4" x 3/4", 16swg

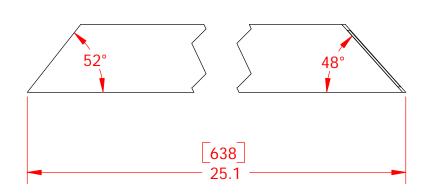
DO NOT SCALE DRAWING

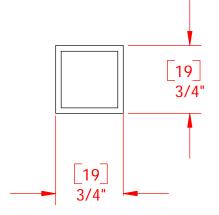
## **BOOK CHASSIS**

## REAR BULKHEAD TOP PLATE MEMBER

SIZE	DWG.	rearPlateMemb	er	REV.
SCALE:1:1		WEIGHT:	SHEET 1 OF 1	











THE INFORMATION CONTAINED IN THIS DRAWING IS NOT INTENDED FOR USE IN THE CONSTRUCTION OR MANUFACTURE OF PARTS. THE INFORMATION IS PROVIDED WITHOUT WARRANY FOR EDUCATIONAL REFERENCE ONLY.

DIMENSIONS ARE IN INCHES
TOLERANCES:
FRACTIONAL ± 1/32
ANGULAR ± 1°
TWO PLACE DECIMAL ± .03
THREE PLACE DECIMAL ± .010

MATERIAL

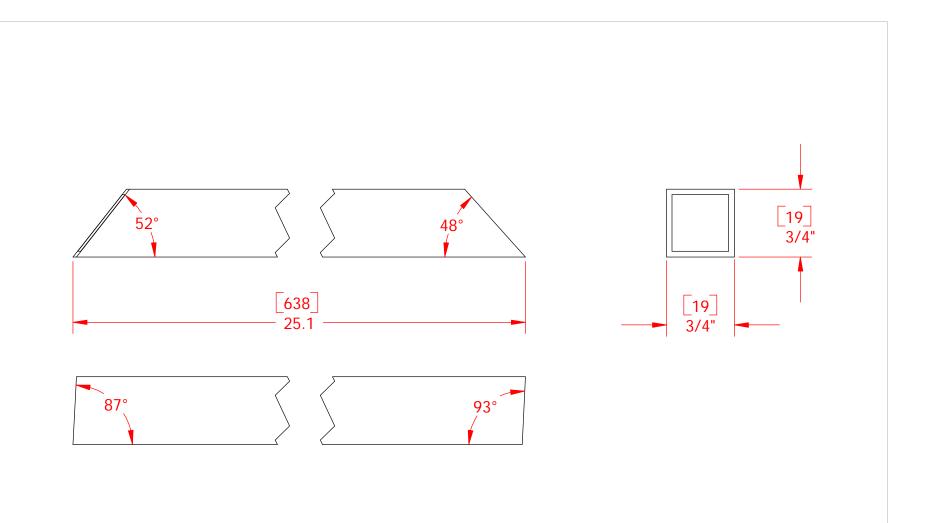
STEEL - RHS 3/4" X 3/4", 16swg

DO NOT SCALE DRAWING

## **BOOK CHASSIS**

# REAR END LEFT SIDE DIAGONAL SUPPORT MEMBER (W1)

A	DWG.	W1		REV.	
SCAL	E:1:1	WEIGHT:	SHEET 1 OF 1		



THE INFORMATION CONTAINED IN THIS DRAWING IS NOT INTENDED FOR USE IN THE CONSTRUCTION OR MANUFACTURE OF PARTS. THE INFORMATION IS PROVIDED WITHOUT WARRANY FOR EDUCATIONAL REFERENCE ONLY.

DIMENSIONS ARE IN INCHES
TOLERANCES:
FRACTIONAL ± 1/32
ANGULAR ± 1°
TWO PLACE DECIMAL ± .03
THREE PLACE DECIMAL ± .010

MATERIAL

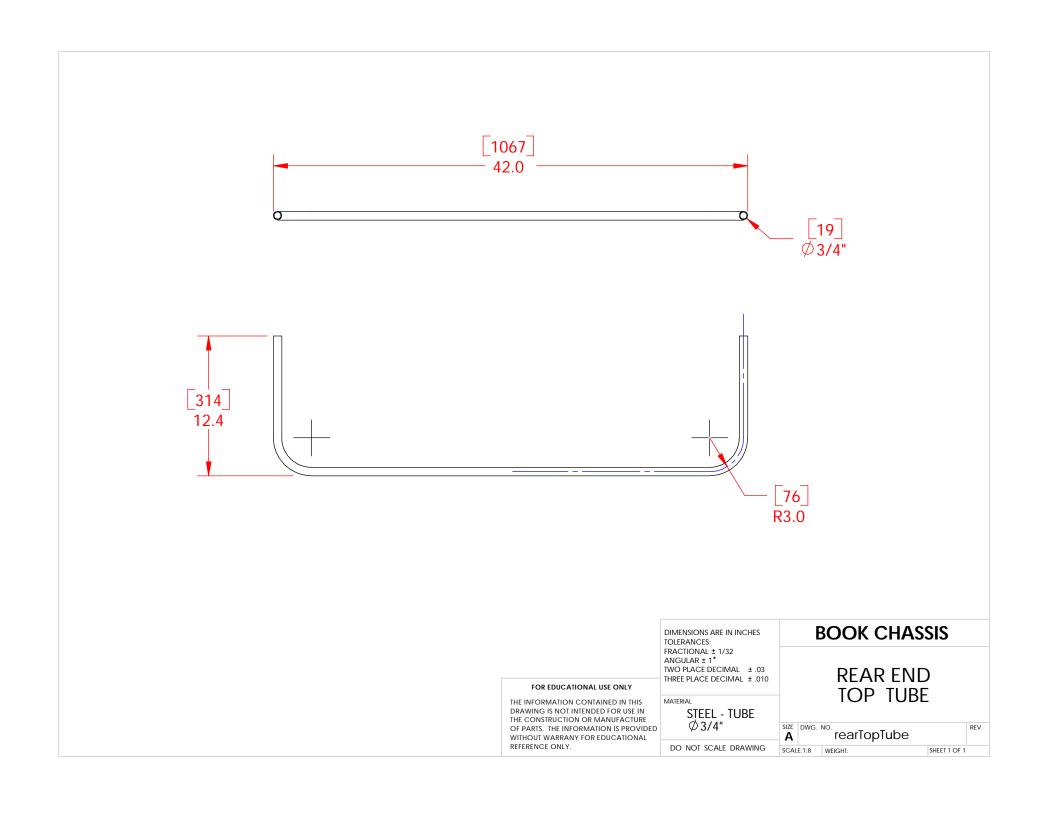
STEEL - RHS 3/4" X 3/4", 16swg

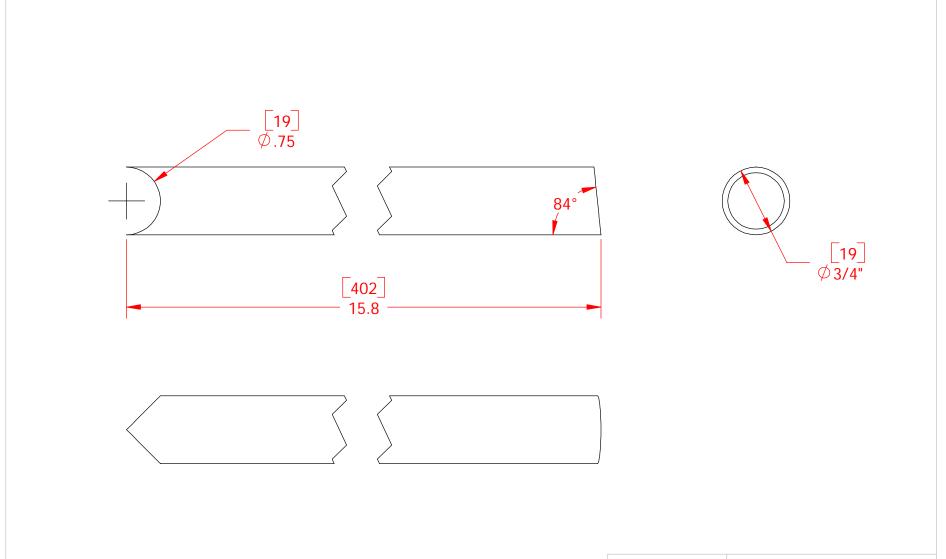
DO NOT SCALE DRAWING

## **BOOK CHASSIS**

# REAR END RIGHT SIDE DIAGONAL SUPPORT MEMBER (W2)

A	DWG.	W2		REV.
SCALE:1:1		WEIGHT:	SHEET 1 OF 1	





THE INFORMATION CONTAINED IN THIS DRAWING IS NOT INTENDED FOR USE IN THE CONSTRUCTION OR MANUFACTURE OF PARTS. THE INFORMATION IS PROVIDED WITHOUT WARRANY FOR EDUCATIONAL REFERENCE ONLY.

# DIMENSIONS ARE IN INCHES TOLERANCES: FRACTIONAL ± 1/32 ANGULAR ± 1° TWO PLACE DECIMAL ± .03 THREE PLACE DECIMAL ± .010

MATERIAL

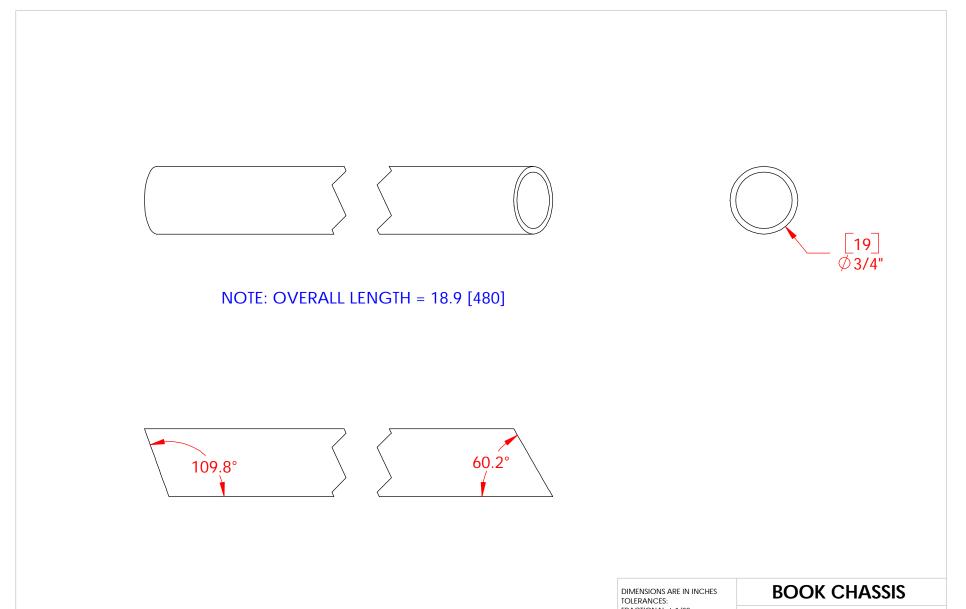
STEEL - TUBE  $\emptyset$  3/4"

DO NOT SCALE DRAWING

## **BOOK CHASSIS**

# REAR END UPRIGHT SUPPORT TUBE (X3 & X4)

	SIZE	DWG.	X3_4		REV.
SCALE:1:1		E:1:1	WEIGHT:	SHEET 1 OF 1	



THE INFORMATION CONTAINED IN THIS DRAWING IS NOT INTENDED FOR USE IN THE CONSTRUCTION OR MANUFACTURE OF PARTS. THE INFORMATION IS PROVIDED WITHOUT WARRANY FOR EDUCATIONAL REFERENCE ONLY.

IMPENSIONS ARE IN INCHES
TOLERANCES:
FRACTIONAL ± 1/32
ANGULAR ± 1°
TWO PLACE DECIMAL ± .03
THREE PLACE DECIMAL ± .010

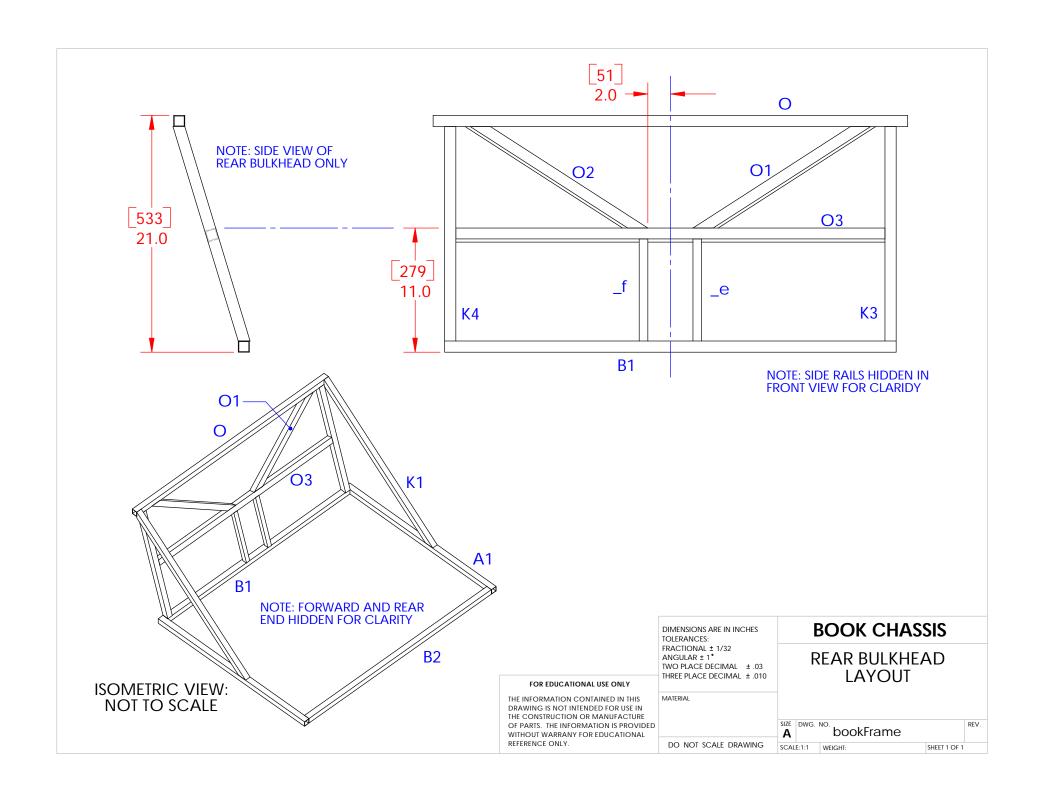
MATERIAL

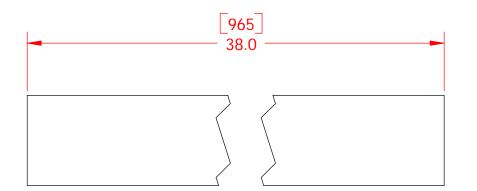
STEEL - TUBE 3/4" DIAM.

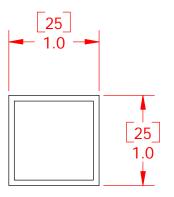
DO NOT SCALE DRAWING

REAR END DIAGONAL BODY PANEL SUPPORT (X1 & X2)

SIZE	DWG. NO. X1_2				
SCAL	E:1:1	WEIGHT:		SHEET 1 OF 1	







THE INFORMATION CONTAINED IN THIS DRAWING IS NOT INTENDED FOR USE IN THE CONSTRUCTION OR MANUFACTURE OF PARTS. THE INFORMATION IS PROVIDED WITHOUT WARRANY FOR EDUCATIONAL REFERENCE ONLY.

DIMENSIONS ARE IN INCHES
TOLERANCES:
FRACTIONAL ± 1/32
ANGULAR ± 1°
TWO PLACE DECIMAL ± .03
THREE PLACE DECIMAL ± .010

MATERIAL

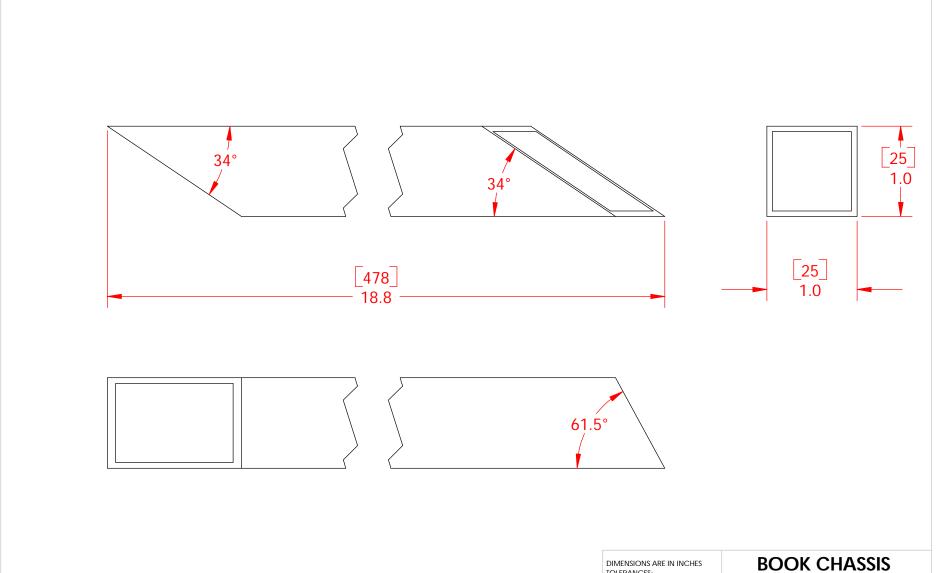
STEEL - RHS 1"x1", 16swg

DO NOT SCALE DRAWING

# **BOOK CHASSIS**

REAR BULKHEAD CENTER CROSS RAIL (O3)

SIZE <b>A</b>				REV.	
SCAL	E:1:1	WEIGHT:		SHEET 1 OF 1	



THE INFORMATION CONTAINED IN THIS DRAWING IS NOT INTENDED FOR USE IN THE CONSTRUCTION OR MANUFACTURE OF PARTS. THE INFORMATION IS PROVIDED WITHOUT WARRANY FOR EDUCATIONAL REFERENCE ONLY.

DIMENSIONS ARE IN INCHES
TOLERANCES:
FRACTIONAL ± 1/32
ANGULAR ± 1°
TWO PLACE DECIMAL ± .03
THREE PLACE DECIMAL ± .010

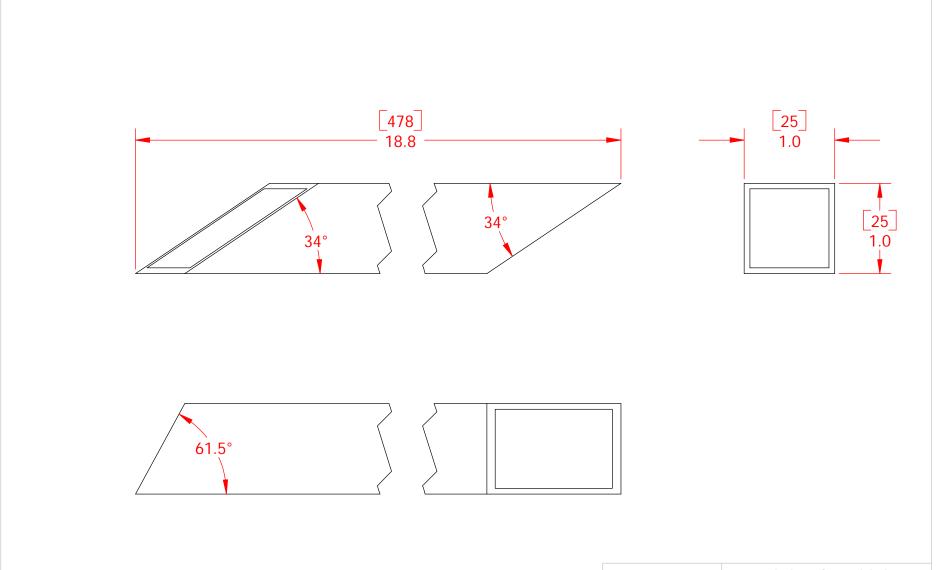
#### MATERIAL

STEEL - RHS 1"X1", 16swg

DO NOT SCALE DRAWING

REAR BULHEAD LEFT SIDE DIAGONAL SUPPORT MEMBER (O1)

SIZE	DWG. NO. O1	REV.
SCAL	E:1:1 WFIGHT: SH	EET 1 OF 1



THE INFORMATION CONTAINED IN THIS DRAWING IS NOT INTENDED FOR USE IN THE CONSTRUCTION OR MANUFACTURE OF PARTS. THE INFORMATION IS PROVIDED WITHOUT WARRANY FOR EDUCATIONAL REFERENCE ONLY.

DIMENSIONS ARE IN INCHES
TOLERANCES:
FRACTIONAL ± 1/32
ANGULAR ± 1°
TWO PLACE DECIMAL ± .03
THREE PLACE DECIMAL ± .010

#### MATERIAL

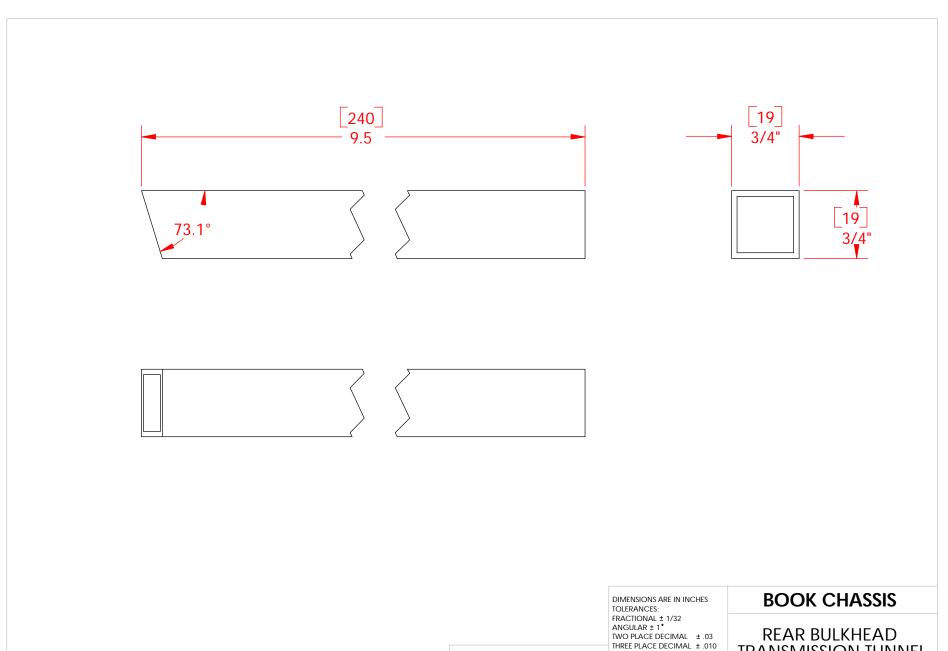
STEEL - RHS 1"X1", 16swg

DO NOT SCALE DRAWING

## **BOOK CHASSIS**

REAR BULKHEAD RIGHT SIDE DIAGONAL SUPPORT MEMBER (O2)

A	DWG.	O2		REV.
SCAL	E:1:1	WEIGHT:	SHEET 1	OF 1



THE INFORMATION CONTAINED IN THIS DRAWING IS NOT INTENDED FOR USE IN THE CONSTRUCTION OR MANUFACTURE OF PARTS. THE INFORMATION IS PROVIDED WITHOUT WARRANY FOR EDUCATIONAL REFERENCE ONLY.

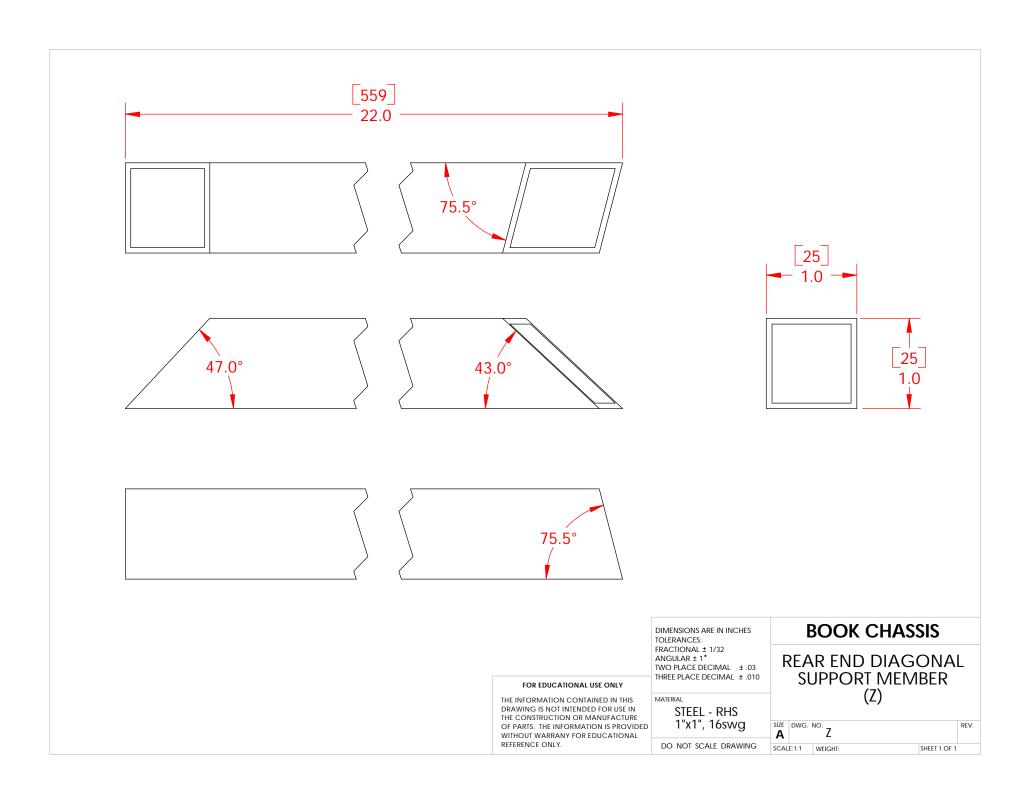
MATERIAL

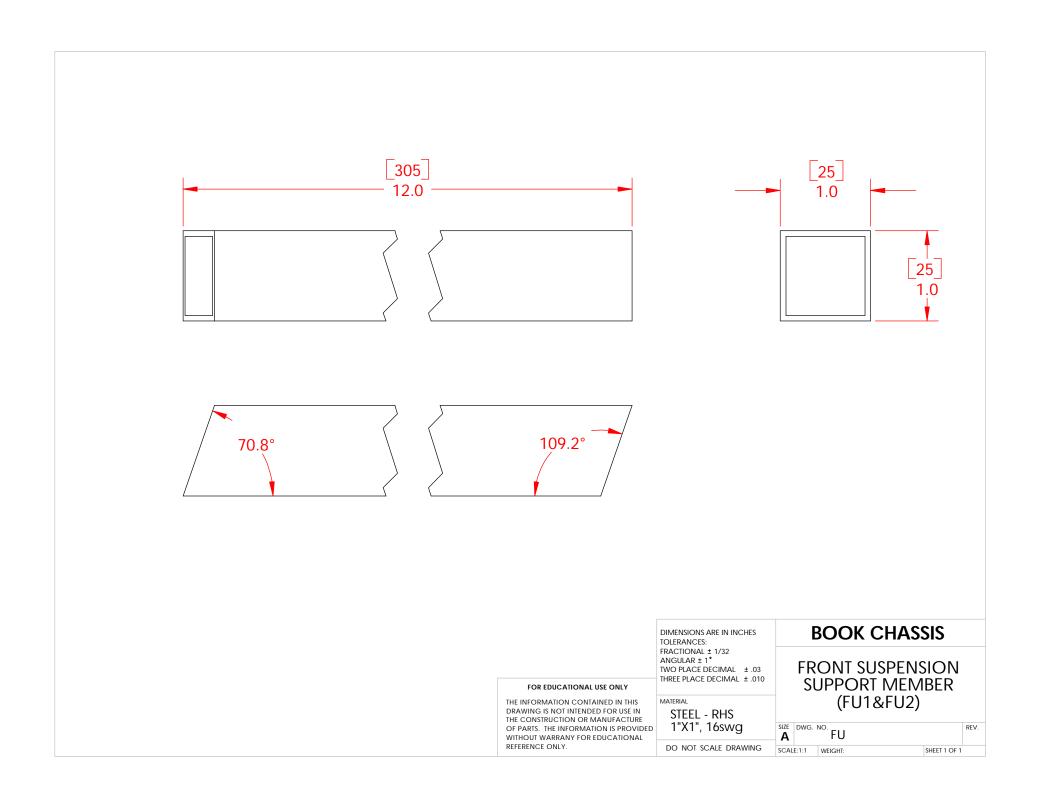
STEEL - RHS 3/4"X3/4", 16swg

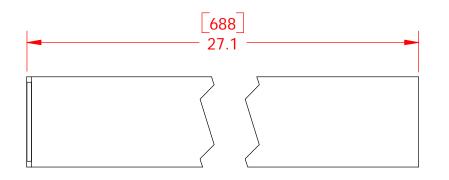
DO NOT SCALE DRAWING

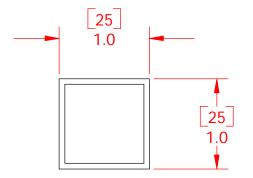
REAR BULKHEAD TRANSMISSION TUNNEL UPRIGHT (e&f)

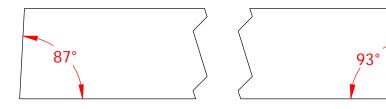
SIZE	trans_e_f			
SCAL	E:1:1	WFIGHT:	SHEET 1 OF 1	











THE INFORMATION CONTAINED IN THIS DRAWING IS NOT INTENDED FOR USE IN THE CONSTRUCTION OR MANUFACTURE OF PARTS. THE INFORMATION IS PROVIDED WITHOUT WARRANY FOR EDUCATIONAL REFERENCE ONLY.

DIMENSIONS ARE IN INCHES
TOLERANCES:
FRACTIONAL ± 1/32
ANGULAR ± 1°
TWO PLACE DECIMAL ± .03
THREE PLACE DECIMAL ± .010

MATERIAL

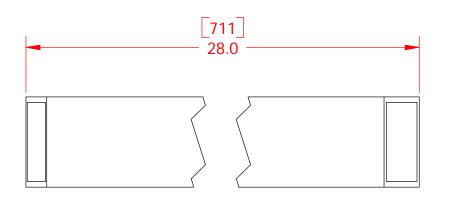
STEEL - RHS 1"x1", 16swg

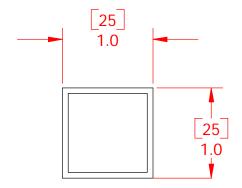
DO NOT SCALE DRAWING

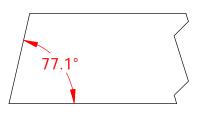
## **BOOK CHASSIS**

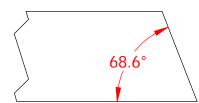
ENGINE MOUNT BOTTOM INSIDE RAIL (G1 & G2)

SIZE <b>A</b>	DWG.	o. G		REV.	
SCALE:1:1		WEIGHT:	SHEET 1 OF 1		









THE INFORMATION CONTAINED IN THIS DRAWING IS NOT INTENDED FOR USE IN THE CONSTRUCTION OR MANUFACTURE OF PARTS. THE INFORMATION IS PROVIDED WITHOUT WARRANY FOR EDUCATIONAL REFERENCE ONLY.

DIMENSIONS ARE IN INCHES
TOLERANCES:
FRACTIONAL ± 1/32
ANGULAR ± 1°
TWO PLACE DECIMAL ± .03
THREE PLACE DECIMAL ± .010

MATERIAL

STEEL - RHS 1"x1", 16swg

DO NOT SCALE DRAWING

## **BOOK CHASSIS**

ENGINE BAY STRENGTH MEMBER (R)

	A	DWG. NO. R	REV.
SCALE:1:1		:1:1	

Α