

THE INFORMATION CONTAINED IN THIS DRAWING IS NOT INTENDED FOR USE IN THE CONSTRUCTION OR MANUFACTURE OF PARTS. THE INFORMATION IS PROVIDED WITHOUT WARRANY FOR EDUCATIONAL REFERENCE ONLY.

DIMENSIONS ARE IN INCHES TOLERANCES: FRACTIONAL ± 1/32 ANGULAR ± 1° TWO PLACE DECIMAL ± .03 THREE PLACE DECIMAL ± .010

MATERIAL

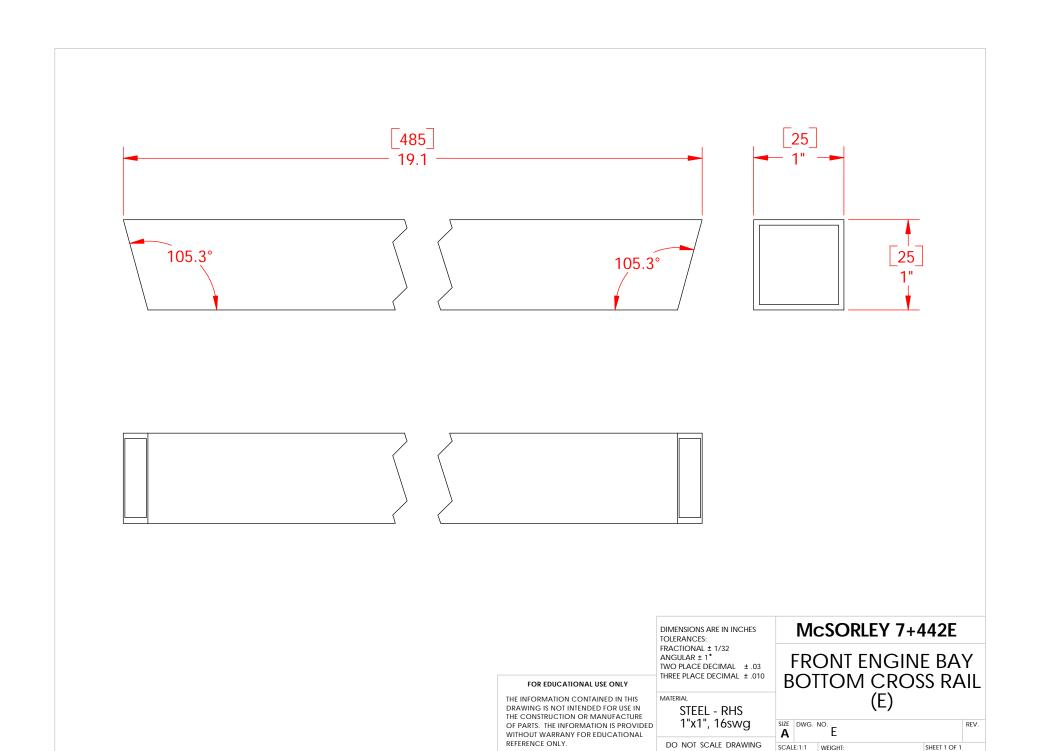
STEEL - RHS 1"x1", 16swg

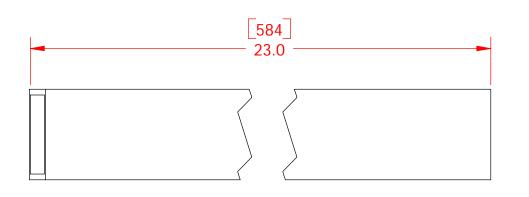
DO NOT SCALE DRAWING

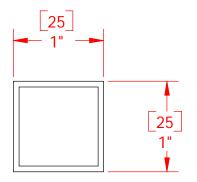
McSORLEY 7+442E

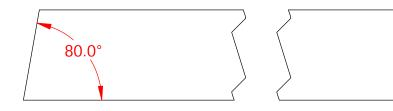
FRONT BULKHEAD BOTTOM CROSS RAIL (C)

A	DWG.	NO.		REV.	
SCAL	E:1:1	WEIGHT:	SHEET 1 OF 1		









100.0°

THE INFORMATION CONTAINED IN THIS DRAWING IS NOT INTENDED FOR USE IN THE CONSTRUCTION OR MANUFACTURE OF PARTS. THE INFORMATION IS PROVIDED WITHOUT WARRANY FOR EDUCATIONAL REFERENCE ONLY.

DIMENSIONS ARE IN INCHES
TOLERANCES:
FRACTIONAL ± 1/32
ANGULAR ± 1*
TWO PLACE DECIMAL ± .03
THREE PLACE DECIMAL ± .010

MATERIAL

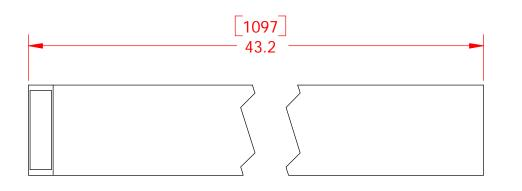
STEEL - RHS 1"x1", 16swg

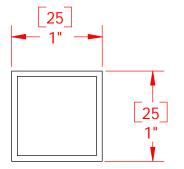
DO NOT SCALE DRAWING

McSORLEY 7+442E

COCKPIT BOTTOM FRONT SIDE RAIL (D1 & D2)

A	DWG.	D.		REV.	
SCAL	E:1:1	WEIGHT:	SHEET 1 OF	1	









THE INFORMATION CONTAINED IN THIS DRAWING IS NOT INTENDED FOR USE IN THE CONSTRUCTION OR MANUFACTURE OF PARTS. THE INFORMATION IS PROVIDED WITHOUT WARRANY FOR EDUCATIONAL REFERENCE ONLY.

DIMENSIONS ARE IN INCHES
TOLERANCES:
FRACTIONAL ± 1/32
ANGULAR ± 1*
TWO PLACE DECIMAL ± .03
THREE PLACE DECIMAL ± .010

MATERIAL

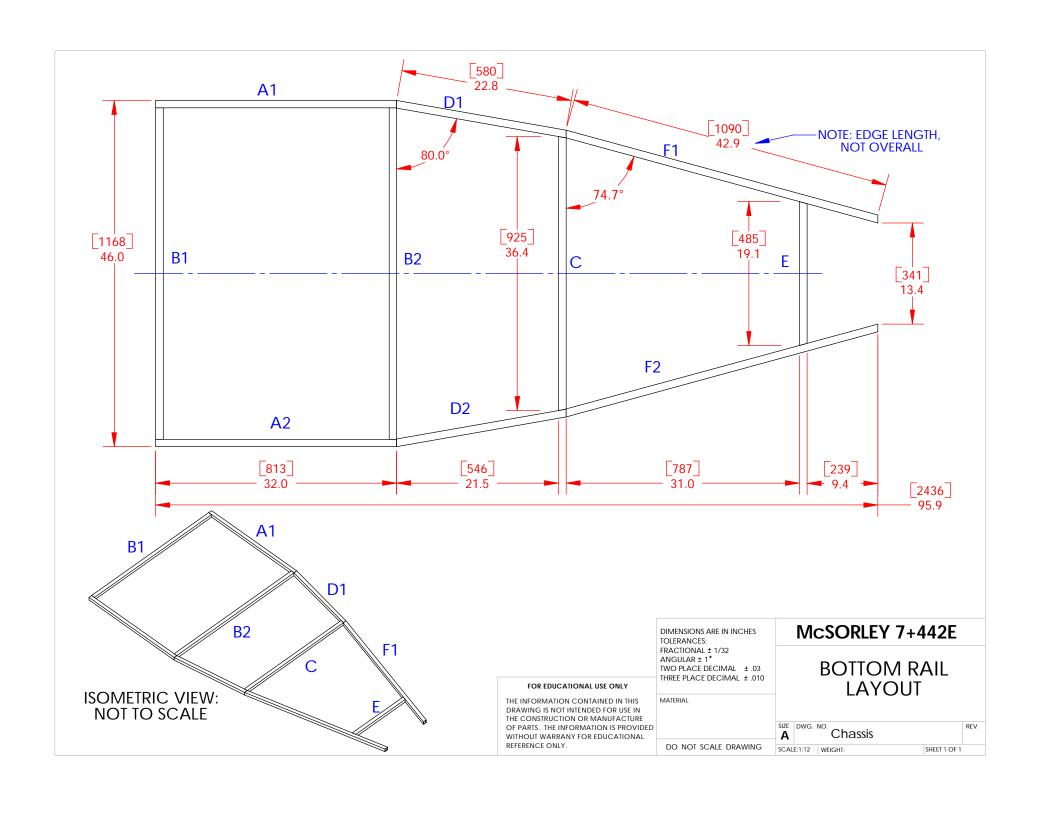
STEEL - RHS 1"x1", 16swg

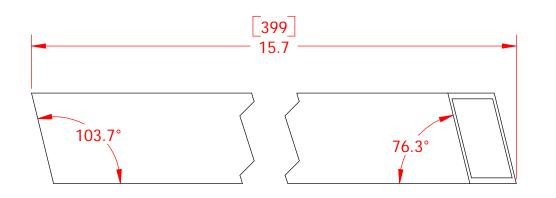
DO NOT SCALE DRAWING

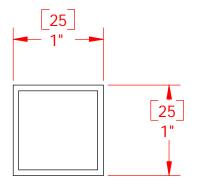
McSORLEY 7+442E

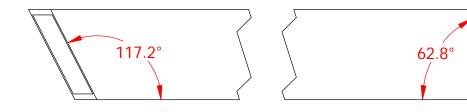
ENGINE BAY BOTTOM SIDE RAIL (F1 & F2)

SIZE A	DWG. I	NO. F		REV.
SCALE:1:1		WEIGHT:	SHEET 1 OF 1	









THE INFORMATION CONTAINED IN THIS DRAWING IS NOT INTENDED FOR USE IN THE CONSTRUCTION OR MANUFACTURE OF PARTS. THE INFORMATION IS PROVIDED WITHOUT WARRANY FOR EDUCATIONAL REFERENCE ONLY.

DIMENSIONS ARE IN INCHES TOLERANCES: FRACTIONAL ± 1/32 ANGULAR ± 1° TWO PLACE DECIMAL ± .03 THREE PLACE DECIMAL ± .010

MATERIAL

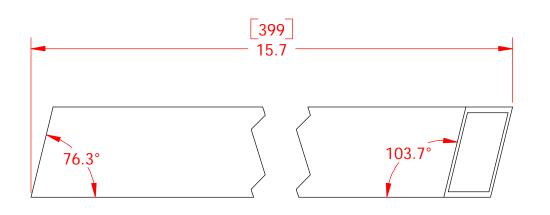
STEEL - RHS 1"x1", 16swg

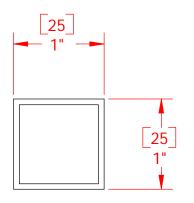
DO NOT SCALE DRAWING

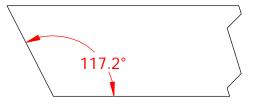
McSORLEY 7+442E

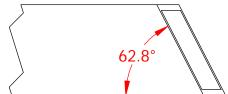
FRONT END LEFT SIDE MEMBER (LA)

SIZE A	DWG. I	LA		REV.
SCALE:1:1 WEIGHT:		WEIGHT:	SHEET 1 OF 1	









THE INFORMATION CONTAINED IN THIS DRAWING IS NOT INTENDED FOR USE IN THE CONSTRUCTION OR MANUFACTURE OF PARTS. THE INFORMATION IS PROVIDED WITHOUT WARRANY FOR EDUCATIONAL REFERENCE ONLY.

DIMENSIONS ARE IN INCHES
TOLERANCES:
FRACTIONAL ± 1/32
ANGULAR ± 1°
TWO PLACE DECIMAL ± .03
THREE PLACE DECIMAL ± .010

MATERIAL

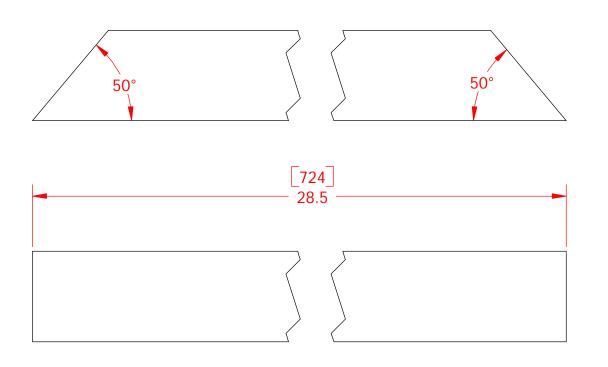
STEEL - RHS 1"x1", 16swg

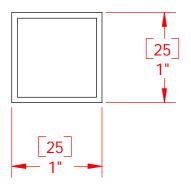
DO NOT SCALE DRAWING

McSORLEY 7+442E

FRONT END RIGHT SIDE MEMBER (LB)

SIZE	DWG. I	LB		REV.
SCAL	E:1:1	WEIGHT:	SHEET 1 OF 1	





THE INFORMATION CONTAINED IN THIS DRAWING IS NOT INTENDED FOR USE IN THE CONSTRUCTION OR MANUFACTURE OF PARTS. THE INFORMATION IS PROVIDED WITHOUT WARRANY FOR EDUCATIONAL REFERENCE ONLY.

DIMENSIONS ARE IN INCHES TOLERANCES: FRACTIONAL ± 1/32 ANGULAR ± 1° TWO PLACE DECIMAL ± .03 THREE PLACE DECIMAL ± .010

MATERIAL

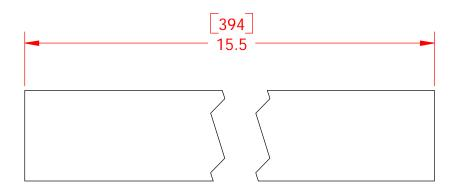
STEEL - RHS 1"x1", 16swg

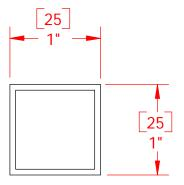
DO NOT SCALE DRAWING

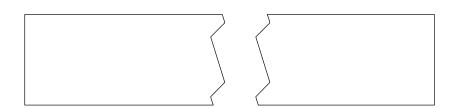
McSORLEY 7+442E

FRONT END TOP CROSS RAIL (LC)

A	DWG.	LC		REV.
SCAL	E:1:1	WEIGHT:	SHEET 1 C)F 1







THE INFORMATION CONTAINED IN THIS DRAWING IS NOT INTENDED FOR USE IN THE CONSTRUCTION OR MANUFACTURE OF PARTS. THE INFORMATION IS PROVIDED WITHOUT WARRANY FOR EDUCATIONAL REFERENCE ONLY.

DIMENSIONS ARE IN INCHES
TOLERANCES:
FRACTIONAL ± 1/32
ANGULAR ± 1°
TWO PLACE DECIMAL ± .03
THREE PLACE DECIMAL ± .010

MATERIAL

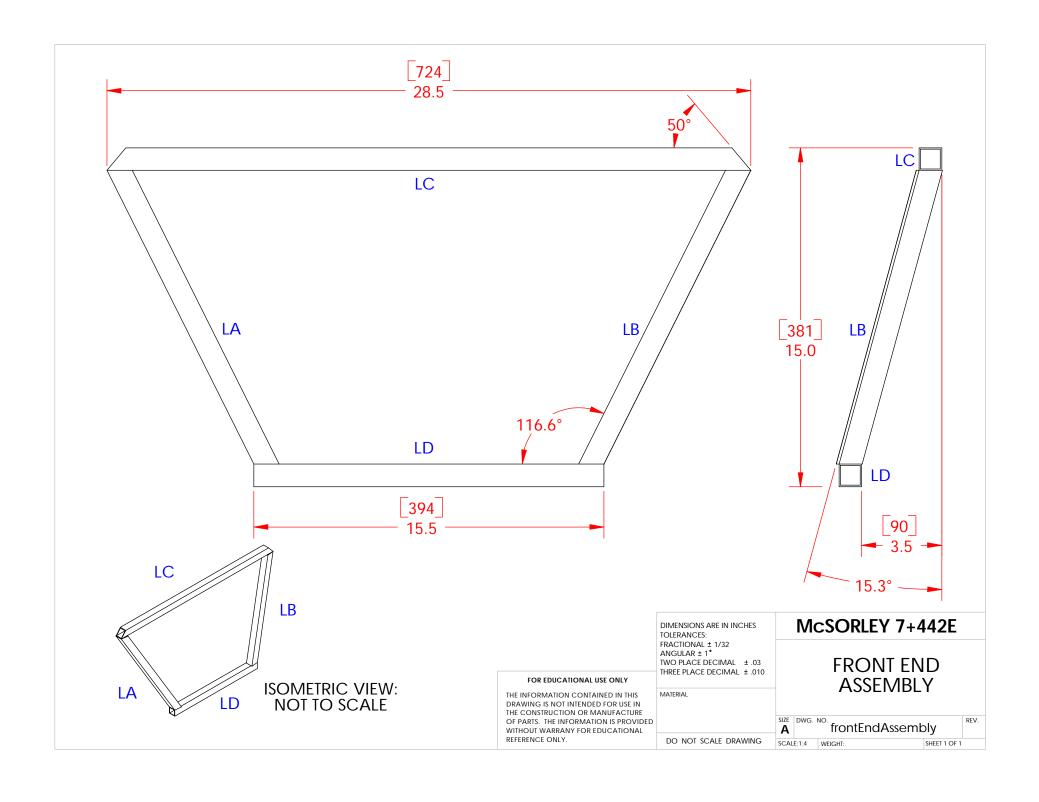
STEEL - RHS 1"x1", 16swg

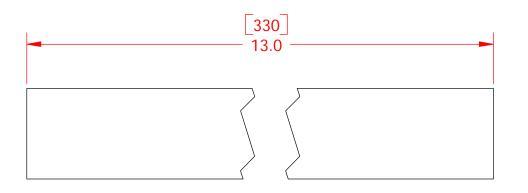
DO NOT SCALE DRAWING

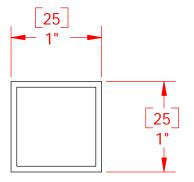
McSORLEY 7+442E

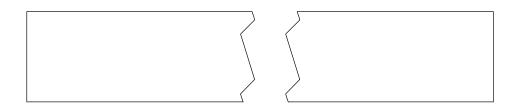
FRONT END BOTTOM CROSS RAIL (LD)

SIZE A	DWG.	LD		REV.
SCAL	E:1:1	WEIGHT:	SHEET 1 OF 1	









THE INFORMATION CONTAINED IN THIS DRAWING IS NOT INTENDED FOR USE IN THE CONSTRUCTION OR MANUFACTURE OF PARTS. THE INFORMATION IS PROVIDED WITHOUT WARRANY FOR EDUCATIONAL REFERENCE ONLY.

DIMENSIONS ARE IN INCHES TOLERANCES: FRACTIONAL ± 1/32 ANGULAR ± 1° TWO PLACE DECIMAL ± .03 THREE PLACE DECIMAL ± .010

MATERIAL

STEEL - RHS 1"x1", 16swg

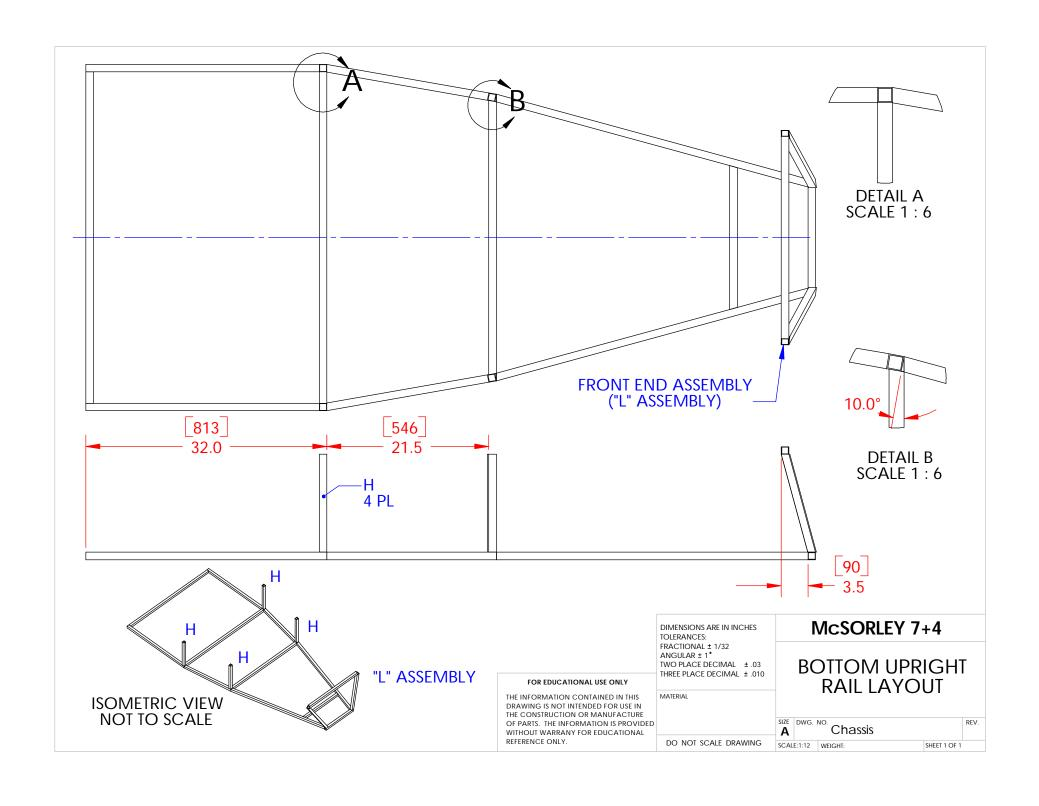
DO NOT SCALE DRAWING

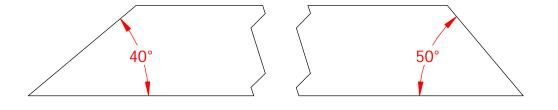
McSORLEY 7+442E

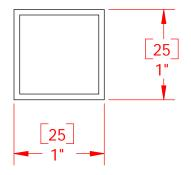
CENTER UPRIGHT (H)

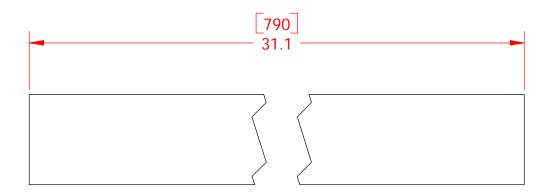
SIZE DWG. NO. H

SCALE:1:1 WEIGHT: SHEET 1 OF 1









DIMENSIONS ARE IN INCHES
TOLERANCES:
FRACTIONAL ± 1/32
ANGULAR ± 1*
IWO PLACE DECIMAL ± .03
THREE PLACE DECIMAL ± .010

MATERIAL

FOR EDUCATIONAL USE ONLY

OF PARTS. THE INFORMATION IS PROVIDED WITHOUT WARRANY FOR EDUCATIONAL

THE INFORMATION CONTAINED IN THIS DRAWING IS NOT INTENDED FOR USE IN THE CONSTRUCTION OR MANUFACTURE

REFERENCE ONLY.

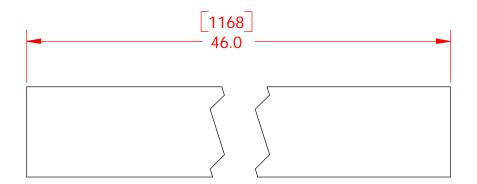
STEEL - RHS 1"x1", 16swg

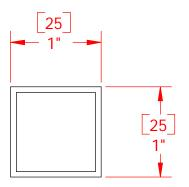
DO NOT SCALE DRAWING

McSORLEY 7+442E

REAR BULKHEAD SIDE MEMBER (K1 & K2)

SIZE A	DWG.	NO. K1_2		REV.
SCAL	E:1:1	WEIGHT:	SHEET 1 OF 1	





THE INFORMATION CONTAINED IN THIS DRAWING IS NOT INTENDED FOR USE IN THE CONSTRUCTION OR MANUFACTURE OF PARTS. THE INFORMATION IS PROVIDED WITHOUT WARRANY FOR EDUCATIONAL REFERENCE ONLY.

DIMENSIONS ARE IN INCHES
TOLERANCES:
FRACTIONAL ± 1/32
ANGULAR ± 1°
TWO PLACE DECIMAL ± .03
THREE PLACE DECIMAL ± .010

MATERIAL

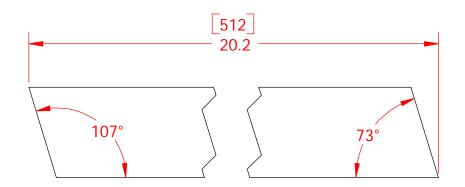
STEEL - RHS 1"x1", 16swg

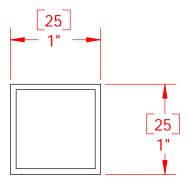
DO NOT SCALE DRAWING

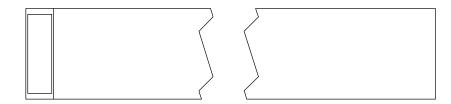
McSORLEY 7+442E

REAR BULKHEAD TOP CROSS RAIL (O)

A	DWG. I	О .		REV.
SCAL	E:1:1	WEIGHT:	SHEET 1 OF 1	







THE INFORMATION CONTAINED IN THIS DRAWING IS NOT INTENDED FOR USE IN THE CONSTRUCTION OR MANUFACTURE OF PARTS. THE INFORMATION IS PROVIDED WITHOUT WARRANY FOR EDUCATIONAL REFERENCE ONLY.

DIMENSIONS ARE IN INCHES TOLERANCES: FRACTIONAL ± 1/32 ANGULAR ± 1° TWO PLACE DECIMAL ± .03 THREE PLACE DECIMAL ± .010

MATERIAL

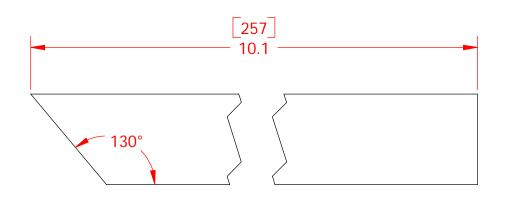
STEEL - RHS 1"x1", 16swg

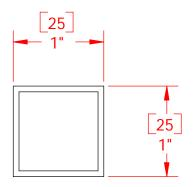
DO NOT SCALE DRAWING

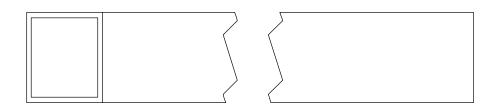
McSORLEY 7+442E

REAR BULKHEAD TOP CROSS RAIL SUPPORT (K3 & K4)

A	DWG. I	NO. K3_4		REV.
SCAL	E:1:1	WEIGHT:	SHEET 1 OF 1	







THE INFORMATION CONTAINED IN THIS DRAWING IS NOT INTENDED FOR USE IN THE CONSTRUCTION OR MANUFACTURE OF PARTS. THE INFORMATION IS PROVIDED WITHOUT WARRANY FOR EDUCATIONAL REFERENCE ONLY.

DIMENSIONS ARE IN INCHES
TOLERANCES:
FRACTIONAL ± 1/32
ANGULAR ± 1°
TWO PLACE DECIMAL ± .03
THREE PLACE DECIMAL ± .010

MATERIAL

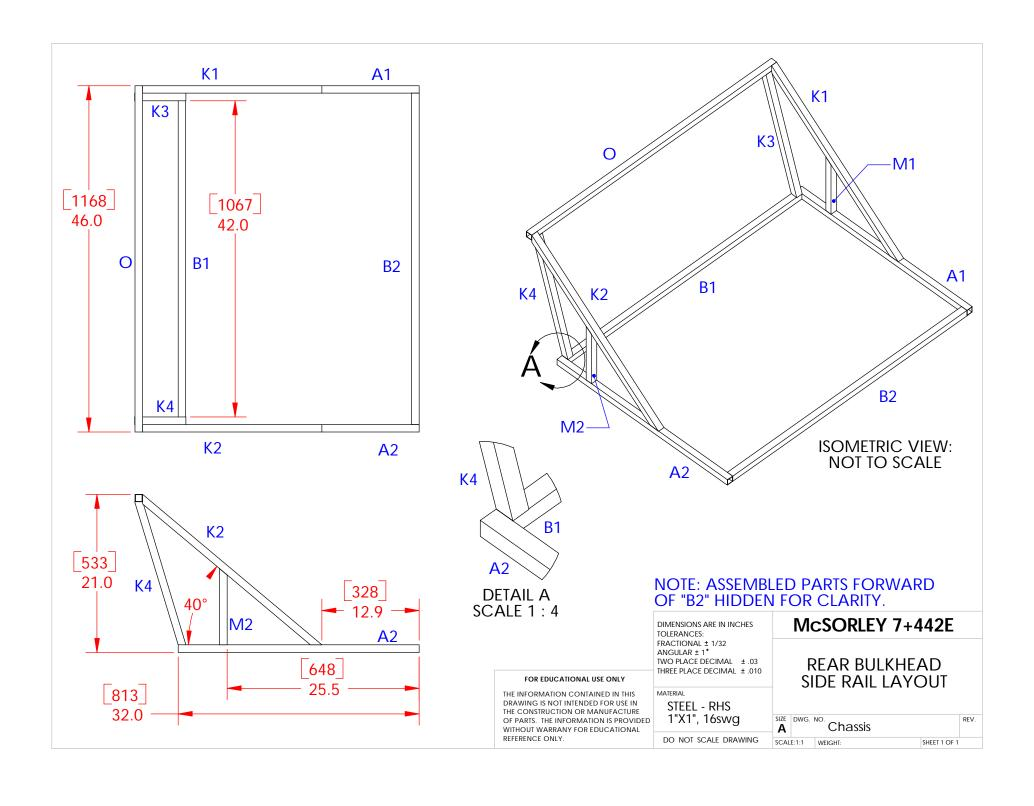
STEEL - RHS 1"x1", 16swg

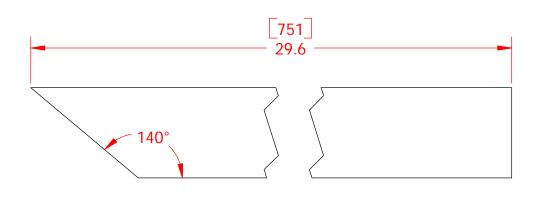
DO NOT SCALE DRAWING

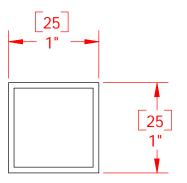
McSORLEY 7+442E

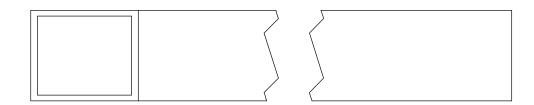
REAR BULKHEAD UPRIGHT SUPPORT (M1 & M2)

A	DWG.	M .ON		REV.
SCAL	E:1:1	WEIGHT:	SHEET 1 OF 1	









THE INFORMATION CONTAINED IN THIS DRAWING IS NOT INTENDED FOR USE IN THE CONSTRUCTION OR MANUFACTURE OF PARTS. THE INFORMATION IS PROVIDED WITHOUT WARRANY FOR EDUCATIONAL REFERENCE ONLY.

DIMENSIONS ARE IN INCHES
TOLERANCES:
FRACTIONAL ± 1/32
ANGULAR ± 1*
TWO PLACE DECIMAL ± .03
THREE PLACE DECIMAL ± .010

MATERIAL

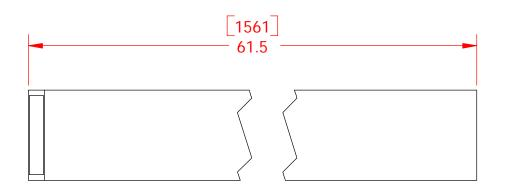
STEEL - RHS 1"x1", 16swg

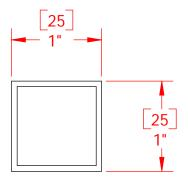
DO NOT SCALE DRAWING

McSORLEY 7+442E

COCKPIT TOP SIDE RAIL (N1 & N2)

SIZE	DWG.	NO. N		REV.
SCAL	E:1:1	WEIGHT:	SHEET 1 OF 1	









THE INFORMATION CONTAINED IN THIS DRAWING IS NOT INTENDED FOR USE IN THE CONSTRUCTION OR MANUFACTURE OF PARTS. THE INFORMATION IS PROVIDED WITHOUT WARRANY FOR EDUCATIONAL REFERENCE ONLY.

DIMENSIONS ARE IN INCHES
TOLERANCES:
FRACTIONAL ± 1/32
ANGULAR ± 1*
TWO PLACE DECIMAL ± .03
THREE PLACE DECIMAL ± .010

MATERIAL

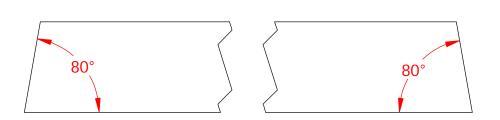
STEEL - RHS 1"x1", 16swg

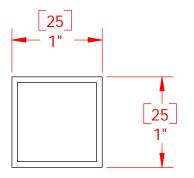
DO NOT SCALE DRAWING

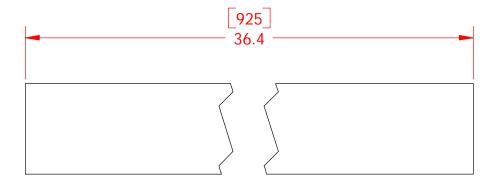
McSORLEY 7+442E

TOP FRONT SIDE RAIL (J1 & J2)

SIZE	DWG.	NO. J		REV.
SCAL	E:1:1	WEIGHT:	SHEET 1 OF 1	







THE INFORMATION CONTAINED IN THIS DRAWING IS NOT INTENDED FOR USE IN THE CONSTRUCTION OR MANUFACTURE OF PARTS. THE INFORMATION IS PROVIDED WITHOUT WARRANY FOR EDUCATIONAL REFERENCE ONLY.

DIMENSIONS ARE IN INCHES TOLERANCES: FRACTIONAL ± 1/32 ANGULAR ± 1° TWO PLACE DECIMAL ± .03 THREE PLACE DECIMAL ± .010

MATERIAL

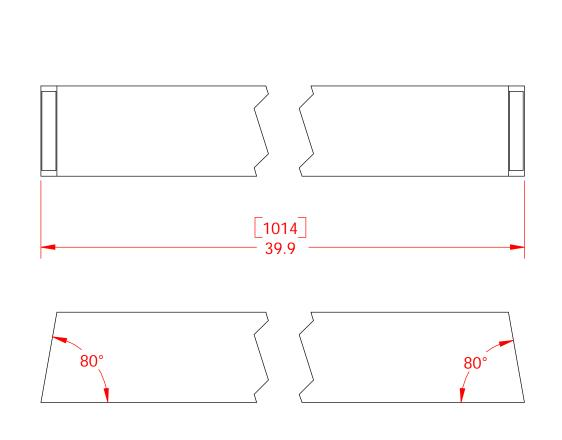
STEEL - RHS 1"x1", 16swg

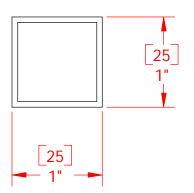
DO NOT SCALE DRAWING

McSORLEY 7+442E

FRONT BULKHEAD TOP CROSS RAIL (Q)

	SIZE	-		REV.	
SCALE:1:1		E:1:1	WEIGHT:	SHEET 1 OF 1	





THE INFORMATION CONTAINED IN THIS DRAWING IS NOT INTENDED FOR USE IN THE CONSTRUCTION OR MANUFACTURE OF PARTS. THE INFORMATION IS PROVIDED WITHOUT WARRANY FOR EDUCATIONAL REFERENCE ONLY.

DIMENSIONS ARE IN INCHES
TOLERANCES:
FRACTIONAL ± 1/32
ANGULAR ± 1°
TWO PLACE DECIMAL ± .03
THREE PLACE DECIMAL ± .010

MATERIAL

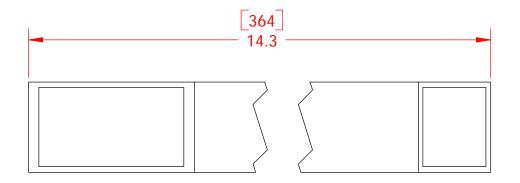
STEEL - RHS 1"x1", 16swg

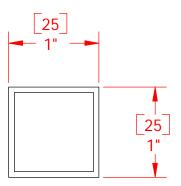
DO NOT SCALE DRAWING

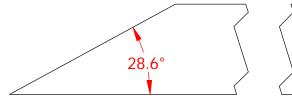
McSORLEY 7+442E

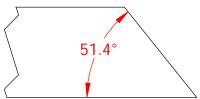
SCUTTLE SUPPORT CROSS RAIL (P)

SIZE A	DWG. I	NO. P		REV.
SCAL	E:1:1	WEIGHT:	SHEET 1 OF 1	









THE INFORMATION CONTAINED IN THIS DRAWING IS NOT INTENDED FOR USE IN THE CONSTRUCTION OR MANUFACTURE OF PARTS. THE INFORMATION IS PROVIDED WITHOUT WARRANY FOR EDUCATIONAL REFERENCE ONLY.

DIMENSIONS ARE IN INCHES
TOLERANCES:
FRACTIONAL ± 1/32
ANGULAR ± 1°
TWO PLACE DECIMAL ± .03
THREE PLACE DECIMAL ± .010

MATERIAL

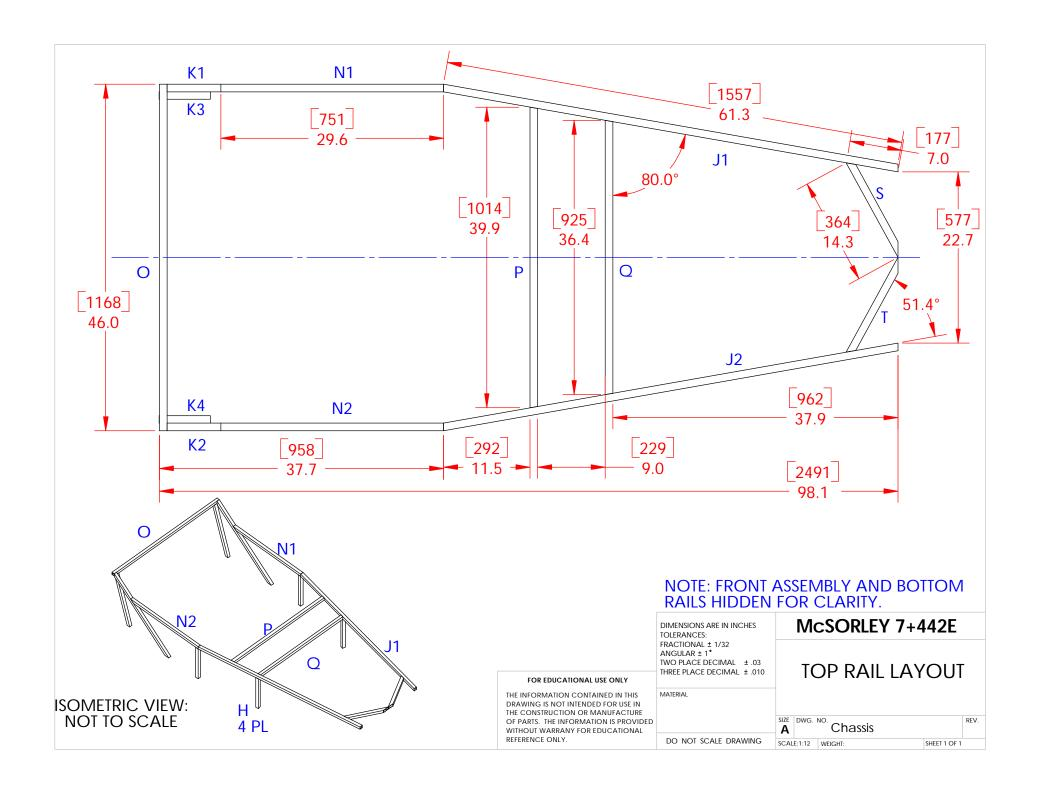
STEEL - RHS 1"x1", 16swg

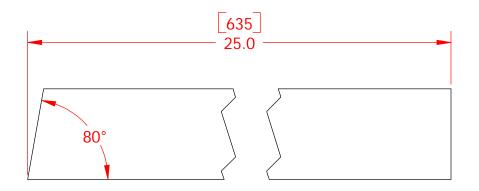
DO NOT SCALE DRAWING

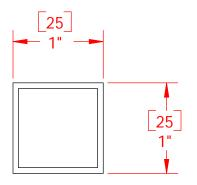
McSORLEY 7+442E

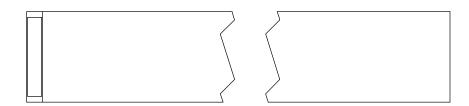
FRONT DIAGONAL STRENGTH MEMBER (S & T)

A	-		REV.		
SCAL	E:1:1	WEIGHT:	SHEET 1 OF 1		









THE INFORMATION CONTAINED IN THIS DRAWING IS NOT INTENDED FOR USE IN THE CONSTRUCTION OR MANUFACTURE OF PARTS. THE INFORMATION IS PROVIDED WITHOUT WARRANY FOR EDUCATIONAL REFERENCE ONLY.

DIMENSIONS ARE IN INCHES
TOLERANCES:
FRACTIONAL ± 1/32
ANGULAR ± 1°
TWO PLACE DECIMAL ± .03
THREE PLACE DECIMAL ± .010

MATERIAL

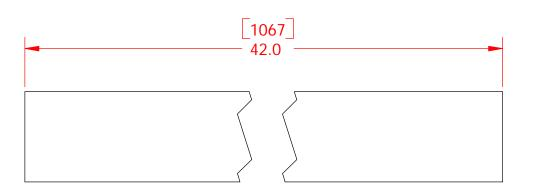
STEEL - RHS 1"x1", 16swg

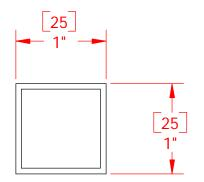
DO NOT SCALE DRAWING

McSORLEY 7+442E

REAR END BOTTOM SIDE RAIL (RU1 & RU2)

A	DWG. I	NO. RU		REV.
SCAL	E:1:1	WEIGHT:	SHEET 1 OF 1	





THE INFORMATION CONTAINED IN THIS DRAWING IS NOT INTENDED FOR USE IN THE CONSTRUCTION OR MANUFACTURE OF PARTS. THE INFORMATION IS PROVIDED WITHOUT WARRANY FOR EDUCATIONAL REFERENCE ONLY.

DIMENSIONS ARE IN INCHES TOLERANCES: FRACTIONAL ± 1/32 ANGULAR ± 1° TWO PLACE DECIMAL ± .03 THREE PLACE DECIMAL ± .010

MATERIAL

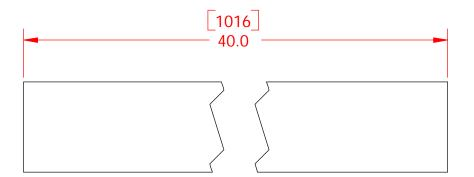
STEEL - RHS 1"x1", 16swg

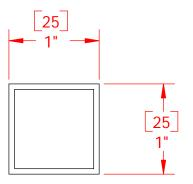
DO NOT SCALE DRAWING

McSORLEY 7+442E

REAR END BOTTOM OUTER CROSS RAIL (V)

SIZE A	DWG. I	IO. V		REV.
SCAL	E:1:1	WEIGHT:	SHEET 1 OF 1	





THE INFORMATION CONTAINED IN THIS DRAWING IS NOT INTENDED FOR USE IN THE CONSTRUCTION OR MANUFACTURE OF PARTS. THE INFORMATION IS PROVIDED WITHOUT WARRANY FOR EDUCATIONAL REFERENCE ONLY.

DIMENSIONS ARE IN INCHES
TOLERANCES:
FRACTIONAL ± 1/32
ANGULAR ± 1°
TWO PLACE DECIMAL ± .03
THREE PLACE DECIMAL ± .010

MATERIAL

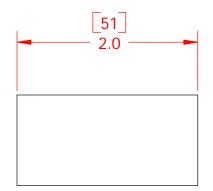
STEEL - RHS 1"x1", 16swg

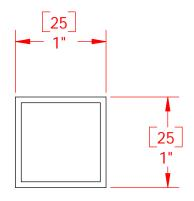
DO NOT SCALE DRAWING

McSORLEY 7+442E

REAR END BOTTOM INNER CROSS RAIL (Y)

SIZE A	DWG.	^{VO.} Y		REV.
SCAL	E:1:1	WEIGHT:	SHEET 1 OF 1	





THE INFORMATION CONTAINED IN THIS DRAWING IS NOT INTENDED FOR USE IN THE CONSTRUCTION OR MANUFACTURE OF PARTS. THE INFORMATION IS PROVIDED WITHOUT WARRANY FOR EDUCATIONAL REFERENCE ONLY.

DIMENSIONS ARE IN INCHES TOLERANCES: FRACTIONAL ± 1/32 ANGULAR ± 1° TWO PLACE DECIMAL ± .03 THREE PLACE DECIMAL ± .010

MATERIAL

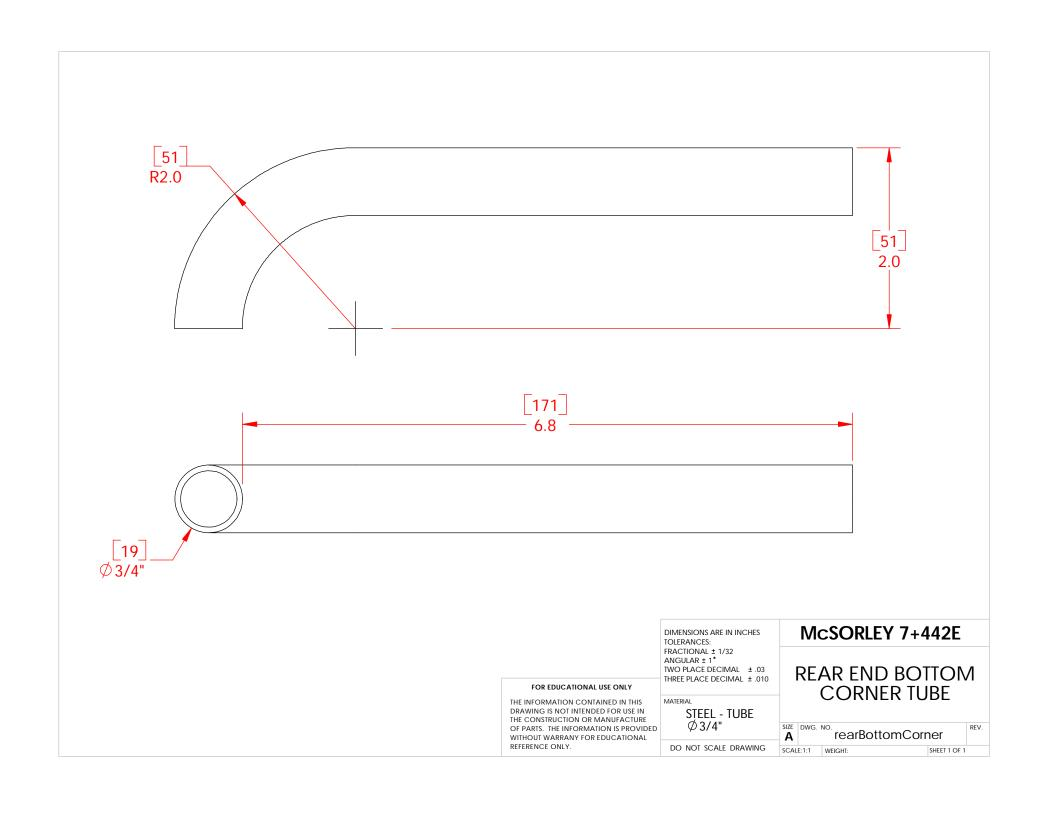
STEEL - RHS 1"x1", 16swg

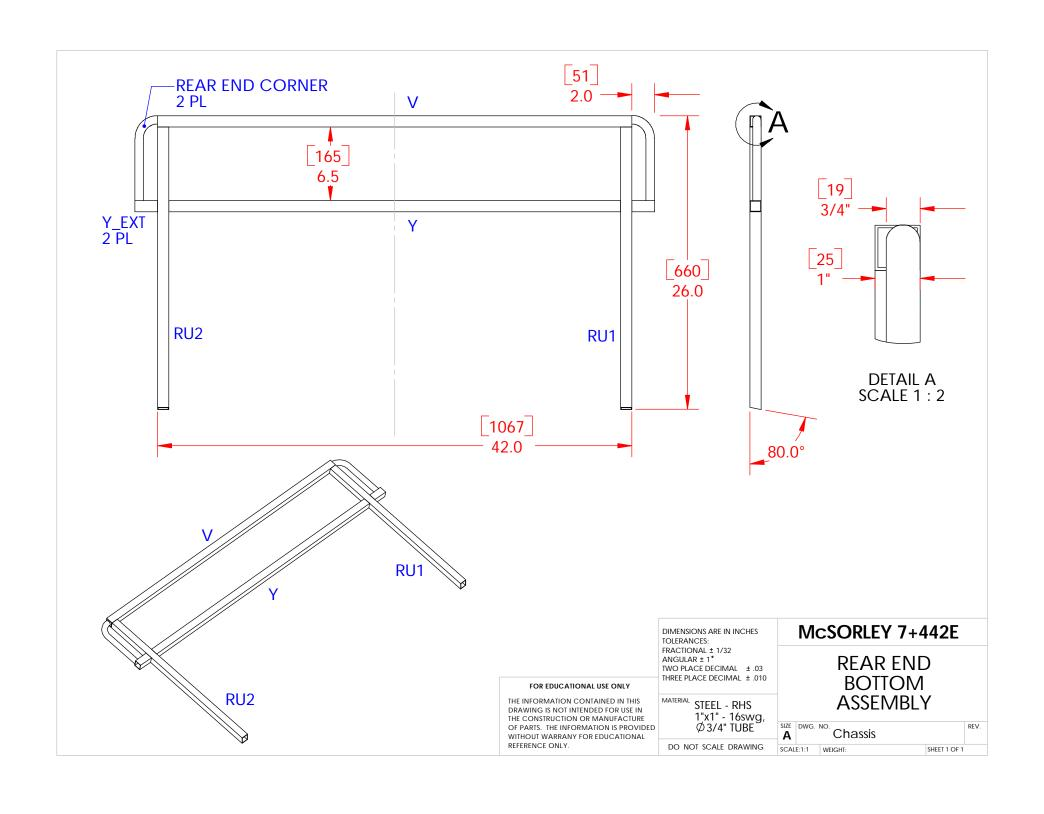
DO NOT SCALE DRAWING

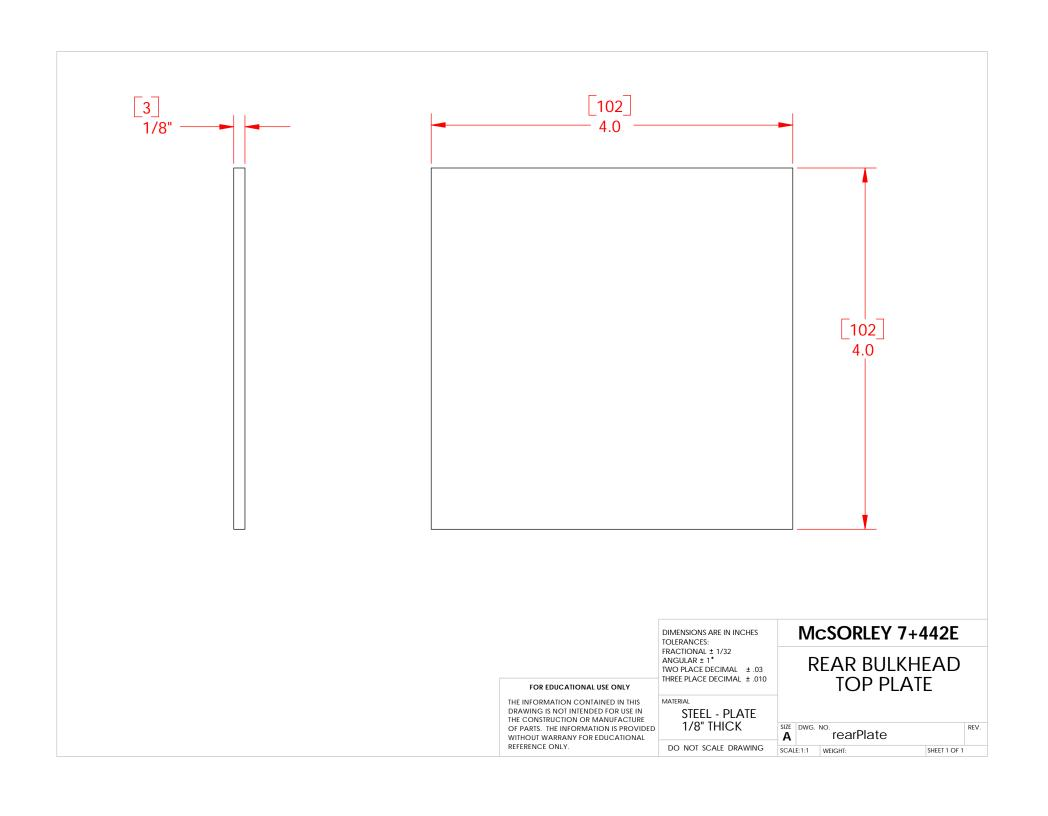
McSORLEY 7+442E


REAR END BOTTOM INNER CROSS RAIL EXTENSION (Y_EXT)

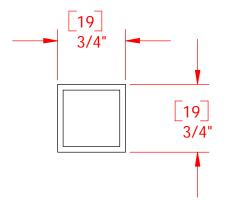
A DWG. NO. Y_EXT			REV.			
SCAL	E:1:1	WEIGHT:		SHEET 1 OF 1		











THE INFORMATION CONTAINED IN THIS DRAWING IS NOT INTENDED FOR USE IN THE CONSTRUCTION OR MANUFACTURE OF PARTS. THE INFORMATION IS PROVIDED WITHOUT WARRANY FOR EDUCATIONAL REFERENCE ONLY.

DIMENSIONS ARE IN INCHES
TOLERANCES:
FRACTIONAL ± 1/32
ANGULAR ± 1°
TWO PLACE DECIMAL ± .03
THREE PLACE DECIMAL ± .010

MATERIAL

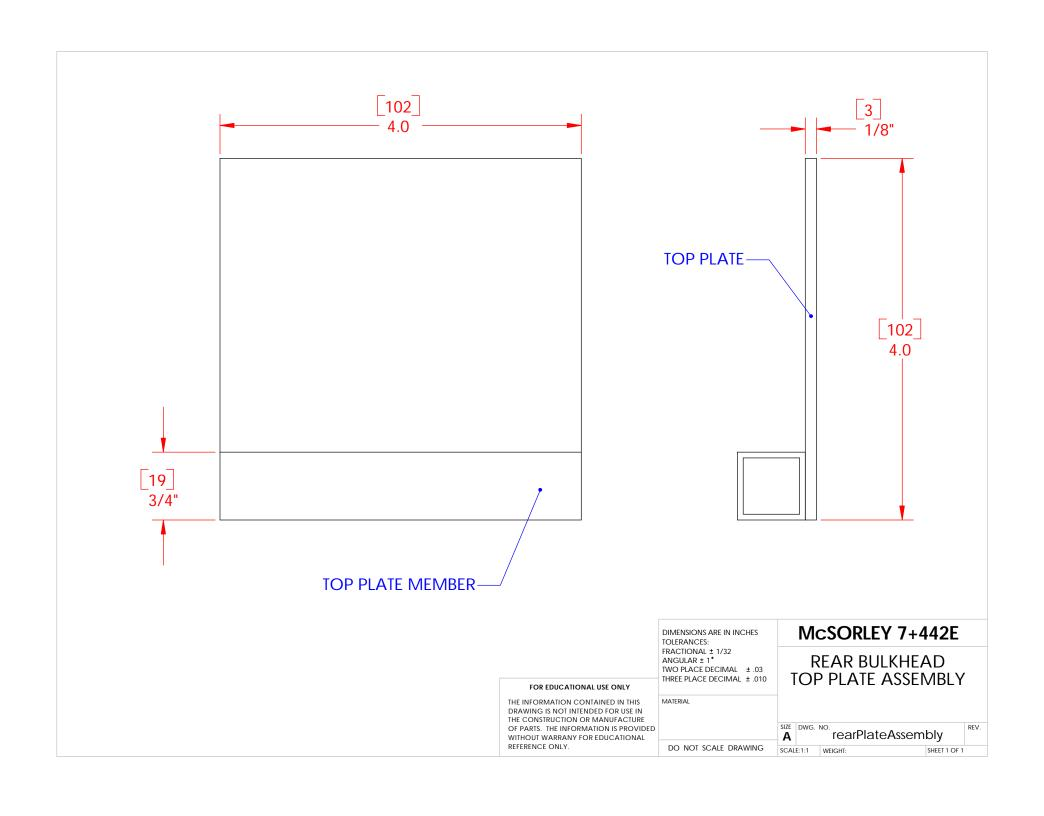
STEEL - RHS 3/4" x 3/4", 16swg

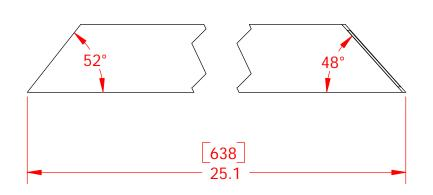
DO NOT SCALE DRAWING

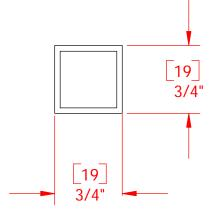
McSORLEY 7+442E

REAR BULKHEAD TOP PLATE MEMBER

SIZE	DWG.	rearPlateMemb	er	REV.
SCALE:1:1		WEIGHT:	SHEET 1 OF 1	











THE INFORMATION CONTAINED IN THIS DRAWING IS NOT INTENDED FOR USE IN THE CONSTRUCTION OR MANUFACTURE OF PARTS. THE INFORMATION IS PROVIDED WITHOUT WARRANY FOR EDUCATIONAL REFERENCE ONLY.

DIMENSIONS ARE IN INCHES
TOLERANCES:
FRACTIONAL ± 1/32
ANGULAR ± 1°
TWO PLACE DECIMAL ± .03
THREE PLACE DECIMAL ± .010

MATERIAL

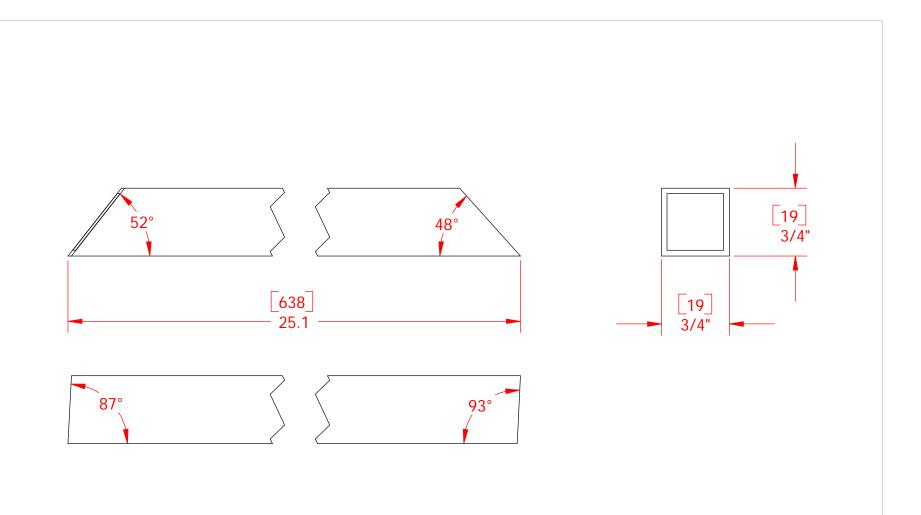
STEEL - RHS 3/4" X 3/4", 16swg

DO NOT SCALE DRAWING

McSORLEY 7+442E

REAR END LEFT SIDE DIAGONAL SUPPORT MEMBER (W1)

SIZE	DWG.	W1		REV.
SCAL	E:1:1	WEIGHT:	SHEET 1 OF 1	



THE INFORMATION CONTAINED IN THIS DRAWING IS NOT INTENDED FOR USE IN THE CONSTRUCTION OR MANUFACTURE OF PARTS. THE INFORMATION IS PROVIDED WITHOUT WARRANY FOR EDUCATIONAL REFERENCE ONLY.

DIMENSIONS ARE IN INCHES TOLERANCES: FRACTIONAL ± 1/32 ANGULAR ± 1° TWO PLACE DECIMAL ± .03 THREE PLACE DECIMAL ± .010

MATERIAL

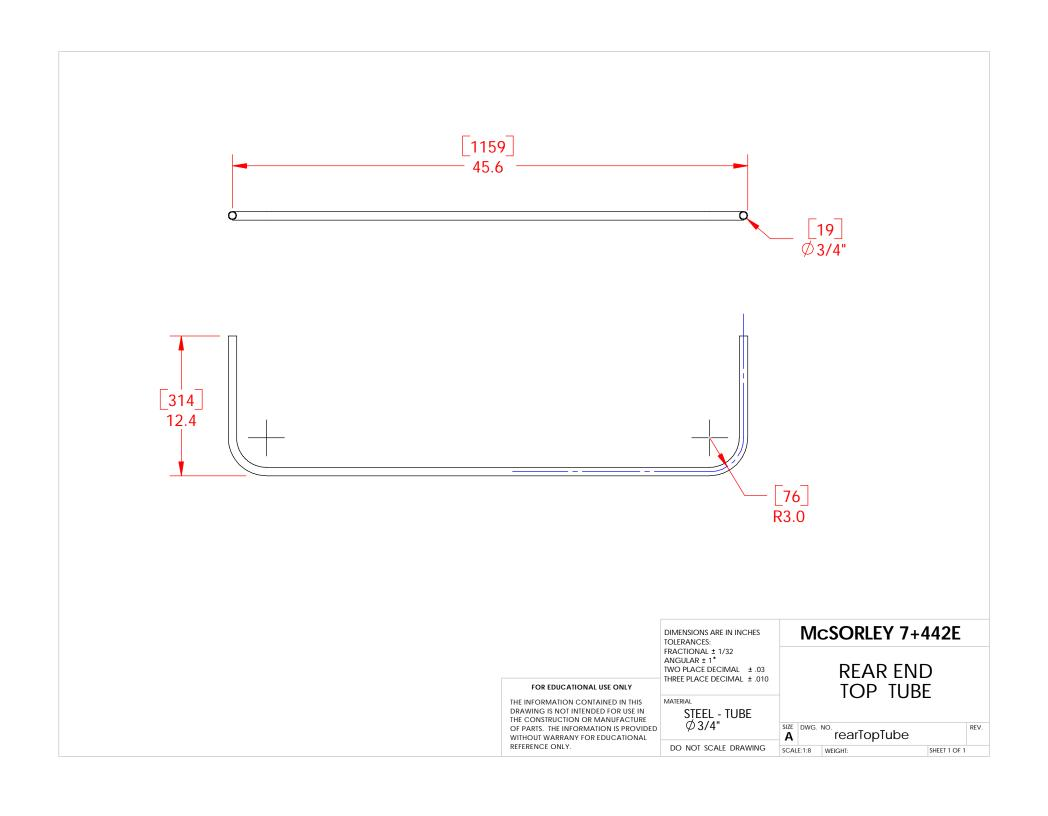
STEEL - RHS 3/4" X 3/4", 16swg

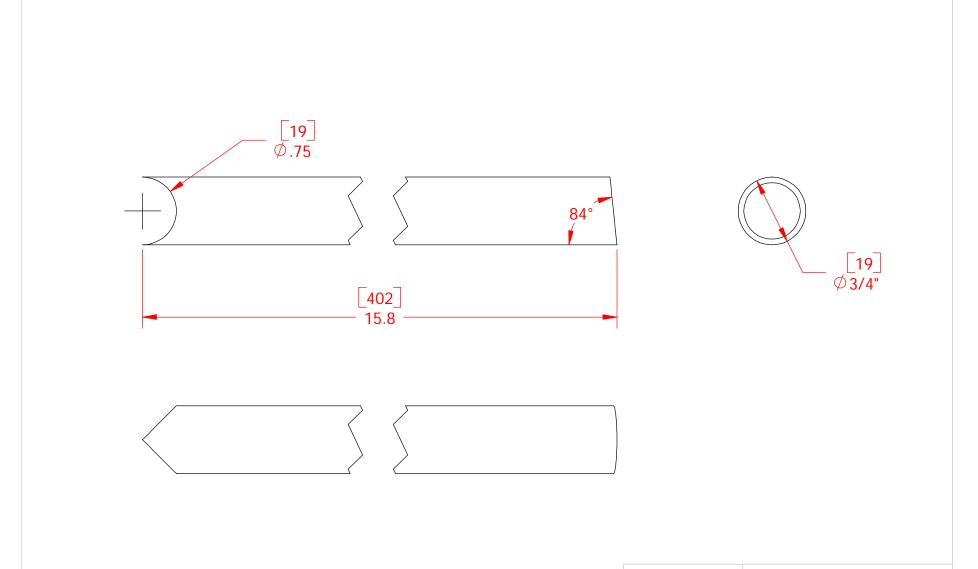
DO NOT SCALE DRAWING

McSORLEY 7+442E

REAR END RIGHT SIDE DIAGONAL SUPPORT MEMBER (W2)

SIZE A	DWG.	W2		REV.
SCALE:1:1		WEIGHT:	SHEET 1 OF 1	





THE INFORMATION CONTAINED IN THIS DRAWING IS NOT INTENDED FOR USE IN THE CONSTRUCTION OR MANUFACTURE OF PARTS. THE INFORMATION IS PROVIDED WITHOUT WARRANY FOR EDUCATIONAL REFERENCE ONLY.

DIMENSIONS ARE IN INCHES TOLERANCES: FRACTIONAL ± 1/32 ANGULAR ± 1° TWO PLACE DECIMAL ± .03 THREE PLACE DECIMAL ± .010

MATERIAL

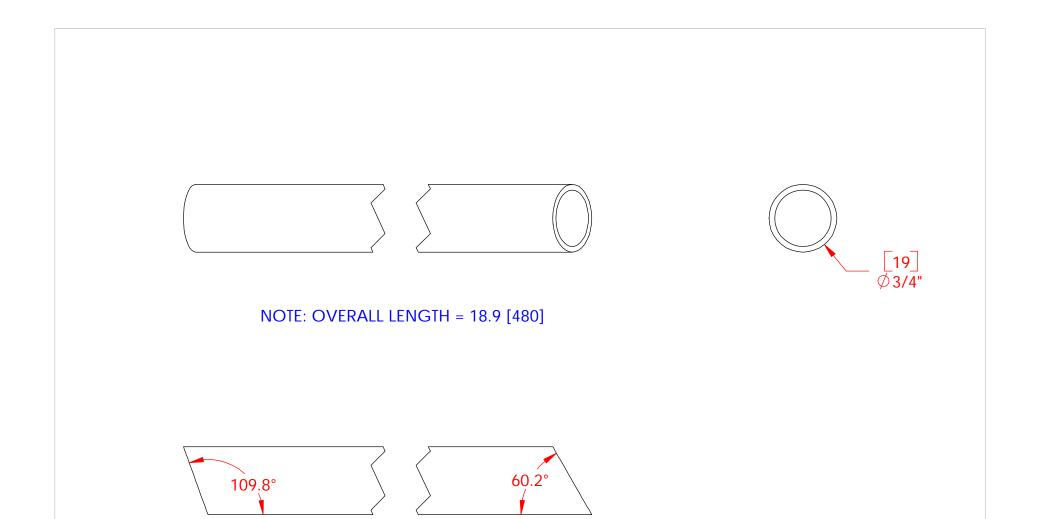
STEEL - TUBE \emptyset 3/4"

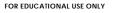
DO NOT SCALE DRAWING

McSORLEY 7+442E

REAR END UPRIGHT SUPPORT TUBE (X3 & X4)

SIZE	DWG.	X3_4		REV.
SCALE:1:1		WEIGHT:	SHEET 1 OF 1	





THE INFORMATION CONTAINED IN THIS DRAWING IS NOT INTENDED FOR USE IN THE CONSTRUCTION OR MANUFACTURE OF PARTS. THE INFORMATION IS PROVIDED WITHOUT WARRANY FOR EDUCATIONAL REFERENCE ONLY.

DIMENSIONS ARE IN INCHES
TOLERANCES:
FRACTIONAL ± 1/32
ANGULAR ± 1°
TWO PLACE DECIMAL ± .03
THREE PLACE DECIMAL ± .010

MATERIAL

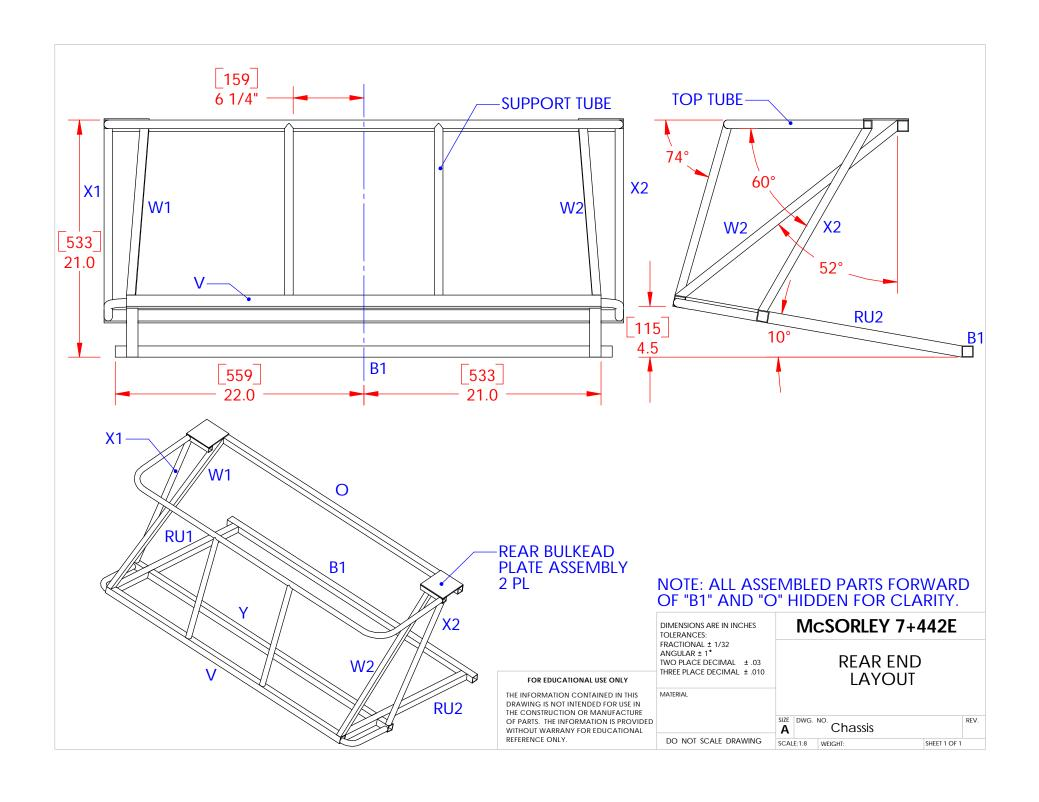
STEEL - TUBE 3/4" DIAM.

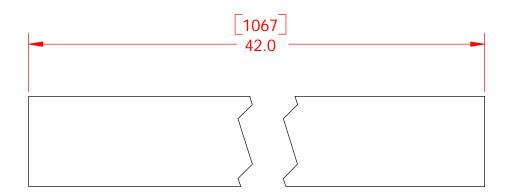
DO NOT SCALE DRAWING

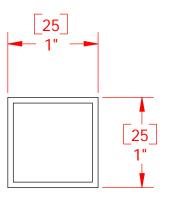
McSORLEY 7+442E

REAR END DIAGONAL BODY PANEL SUPPORT (X1 & X2)

A	DWG. I	X1_2		REV.
SCAL	E:1:1	WEIGHT:	SHEET 1 OF 1	







THE INFORMATION CONTAINED IN THIS DRAWING IS NOT INTENDED FOR USE IN THE CONSTRUCTION OR MANUFACTURE OF PARTS. THE INFORMATION IS PROVIDED WITHOUT WARRANY FOR EDUCATIONAL REFERENCE ONLY.

DIMENSIONS ARE IN INCHES
TOLERANCES:
FRACTIONAL ± 1/32
ANGULAR ± 1°
TWO PLACE DECIMAL ± .03
THREE PLACE DECIMAL ± .010

MATERIAL

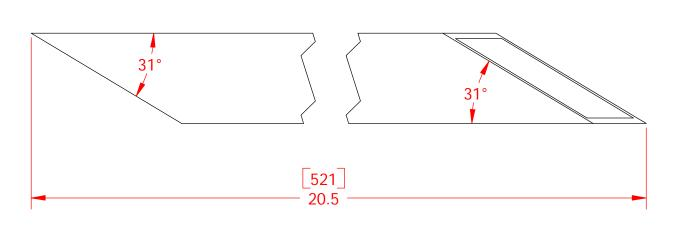
STEEL - RHS 1"x1", 16swg

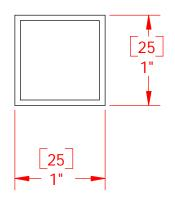
DO NOT SCALE DRAWING

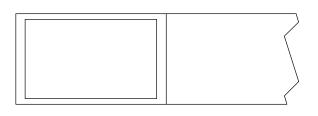
McSORLEY 7+442E


REAR BULKHEAD CENTER CROSS RAIL (O3)

A	DWG. I	O3		REV.
SCAL	E:1:1	WEIGHT:	SHEET 1 OF 1	









THE INFORMATION CONTAINED IN THIS DRAWING IS NOT INTENDED FOR USE IN THE CONSTRUCTION OR MANUFACTURE OF PARTS. THE INFORMATION IS PROVIDED WITHOUT WARRANY FOR EDUCATIONAL REFERENCE ONLY.

DIMENSIONS ARE IN INCHES
TOLERANCES:
FRACTIONAL ± 1/32
ANGULAR ± 1°
TWO PLACE DECIMAL ± .03
THREE PLACE DECIMAL ± .010

MATERIAL

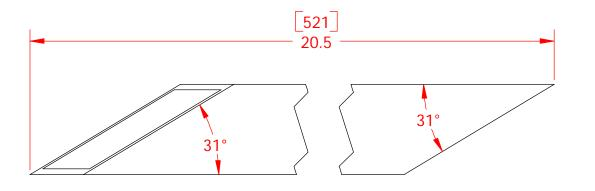
STEEL - RHS 1"X1", 16swg

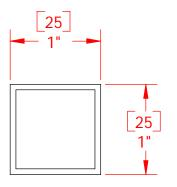
DO NOT SCALE DRAWING

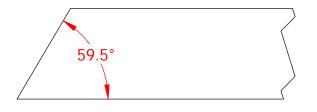
McSORLEY 7+442E

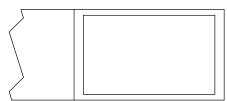
REAR BULHEAD LEFT SIDE DIAGONAL SUPPORT MEMBER (O1)

A	DWG. I	O1		REV.
SCAL	E:1:1	WEIGHT:	SHEET 1 OF 1	









THE INFORMATION CONTAINED IN THIS DRAWING IS NOT INTENDED FOR USE IN THE CONSTRUCTION OR MANUFACTURE OF PARTS. THE INFORMATION IS PROVIDED WITHOUT WARRANY FOR EDUCATIONAL REFERENCE ONLY.

DIMENSIONS ARE IN INCHES
TOLERANCES:
FRACTIONAL ± 1/32
ANGULAR ± 1*
TWO PLACE DECIMAL ± .03
THREE PLACE DECIMAL ± .010

MATERIAL

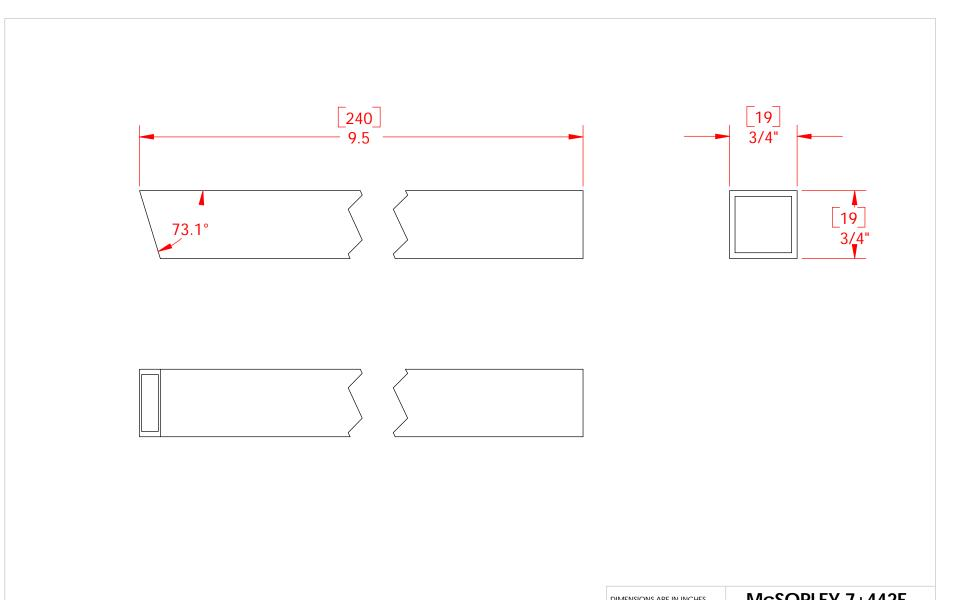
STEEL - RHS 1"X1", 16swg

DO NOT SCALE DRAWING

McSORLEY 7+442E

REAR BULKHEAD RIGHT SIDE DIAGONAL SUPPORT MEMBER (O2)

SIZE	DWG.	O2		REV.
SCAL	E:1:1	WEIGHT:	SHEET 1	I OF 1



THE INFORMATION CONTAINED IN THIS DRAWING IS NOT INTENDED FOR USE IN THE CONSTRUCTION OR MANUFACTURE OF PARTS. THE INFORMATION IS PROVIDED WITHOUT WARRANY FOR EDUCATIONAL REFERENCE ONLY.

DIMENSIONS ARE IN INCHES TOLERANCES: FRACTIONAL ± 1/32 ANGULAR ± 1° TWO PLACE DECIMAL ± .03 THREE PLACE DECIMAL ± .010

MATERIAL

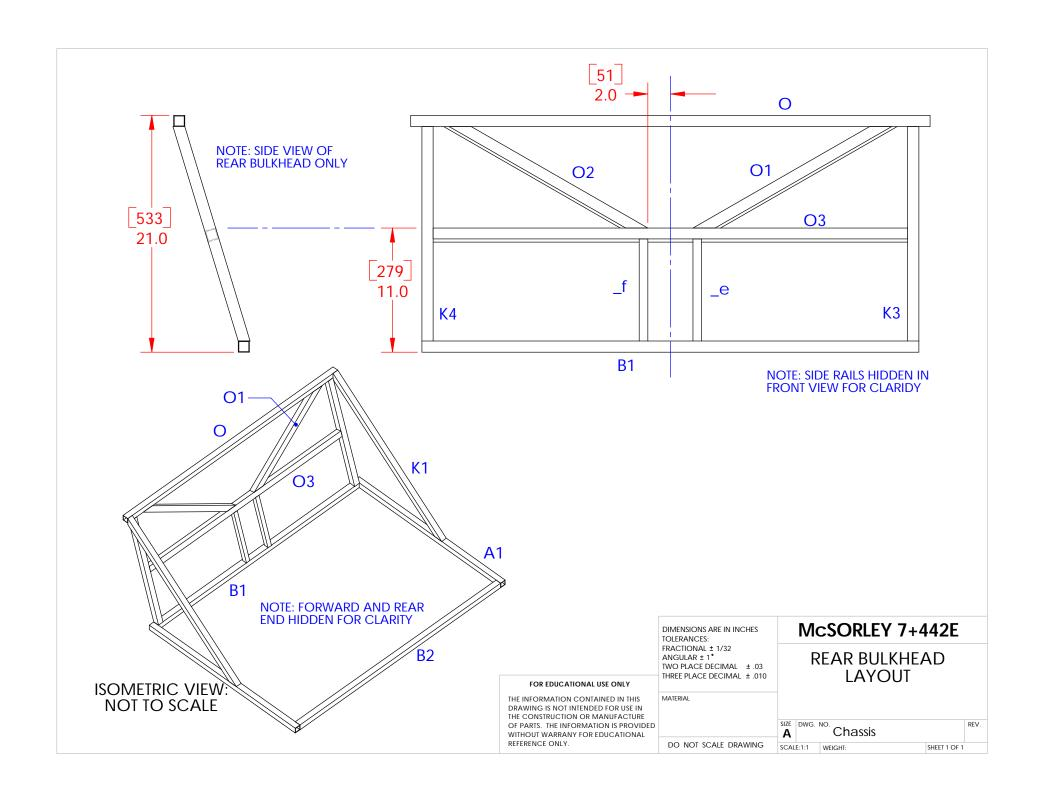
STEEL - RHS 3/4"X3/4", 16swg

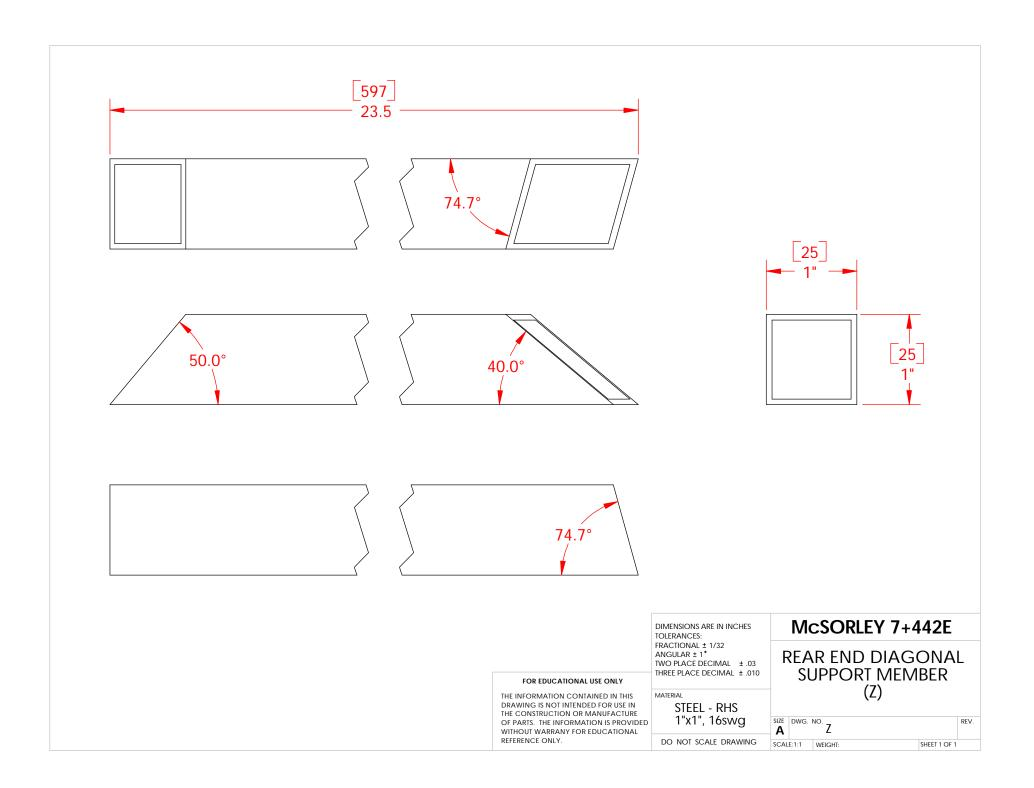
DO NOT SCALE DRAWING

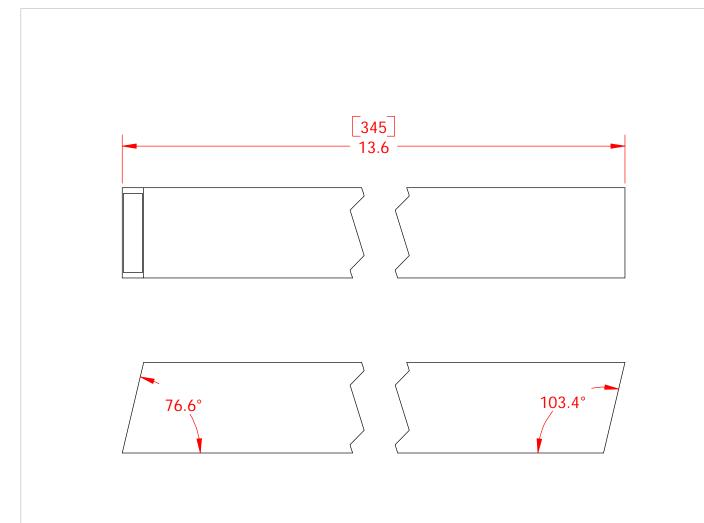
McSORLEY 7+442E

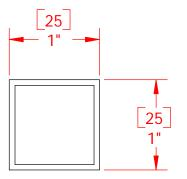
REAR BULKHEAD TRANSMISSION TUNNEL UPRIGHT (e&f)

A	trans_e_f			
SCALE:1:1		WEIGHT:	SHEET 1 OF 1	









THE INFORMATION CONTAINED IN THIS DRAWING IS NOT INTENDED FOR USE IN THE CONSTRUCTION OR MANUFACTURE OF PARTS. THE INFORMATION IS PROVIDED WITHOUT WARRANY FOR EDUCATIONAL REFERENCE ONLY.

DIMENSIONS ARE IN INCHES TOLERANCES: FRACTIONAL ± 1/32 ANGULAR ± 1° TWO PLACE DECIMAL ± .03 THREE PLACE DECIMAL ± .010

MATERIAL

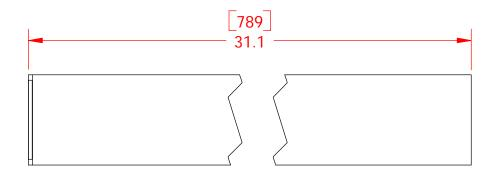
STEEL - RHS 1"X1", 16swg

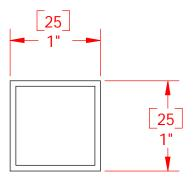
DO NOT SCALE DRAWING

McSORLEY 7+442E

FRONT SUSPENSION SUPPORT MEMBER (FU1&FU2)

A	DWG.	FU		REV.	
SCAL	E:1:1	WEIGHT:	SHEET 1 OF 1		









THE INFORMATION CONTAINED IN THIS DRAWING IS NOT INTENDED FOR USE IN THE CONSTRUCTION OR MANUFACTURE OF PARTS. THE INFORMATION IS PROVIDED WITHOUT WARRANY FOR EDUCATIONAL REFERENCE ONLY.

DIMENSIONS ARE IN INCHES
TOLERANCES:
FRACTIONAL ± 1/32
ANGULAR ± 1*
TWO PLACE DECIMAL ± .03
THREE PLACE DECIMAL ± .010

MATERIAL

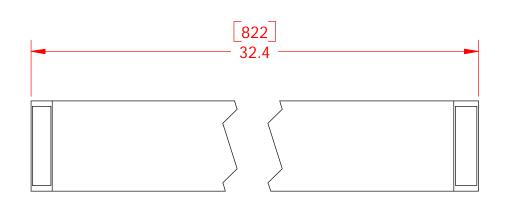
STEEL - RHS 1"x1", 16swg

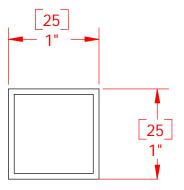
DO NOT SCALE DRAWING

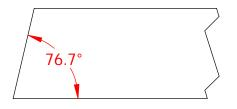
McSORLEY 7+4

ENGINE MOUNT BOTTOM INSIDE RAIL (G1 & G2)

A	DWG.	o. G		REV.	
SCAL	E:1:1	WEIGHT:	SHEET 1 OF	1	









THE INFORMATION CONTAINED IN THIS DRAWING IS NOT INTENDED FOR USE IN THE CONSTRUCTION OR MANUFACTURE OF PARTS. THE INFORMATION IS PROVIDED WITHOUT WARRANY FOR EDUCATIONAL REFERENCE ONLY.

DIMENSIONS ARE IN INCHES TOLERANCES: FRACTIONAL ± 1/32 ANGULAR ± 1° TWO PLACE DECIMAL ± .03 THREE PLACE DECIMAL ± .010

MATERIAL

STEEL - RHS 1"x1", 16swg

DO NOT SCALE DRAWING

McSORLEY 7+442E

ENGINE BAY STRENGTH MEMBER (R)

SIZE	DWG.	NO. R		REV.
SCAL	E:1:1	WEIGHT:	SHEET 1 OF 1	